


Kings Arms Yard VCT PLC

Annual Report and Financial Statements for the year ended 31 December 2023

AlbionCapital



Kings Arms Yard VCT PLC

Annual Report and Financial Statements for the year ended 31 December 2023

AlbionCapital

COMPANY INFORMATION

Company name	Country of incorporation	Legal form
Kings Arms Yard VCT PLC (the "Company")	United Kingdom	Public Limited Company
Directors	Company number	Auditor
F Wollocombe, Chairman T W Chambers S Pathakji S Thorpe (appointed 1 September 2023)	03139019	Johnston Carmichael LLP 7-11 Melville Street Edinburgh, EH3 7PE
Manager, company secretary, AIFM and registered office	Registrar	Corporate broker
Albion Capital Group LLP 1 Benjamin Street London, EC1M 5QL	Computershare Investor Services PLC The Pavilions Bridgwater Road Bristol, BS99 6ZZ	Panmure Gordon (UK) Limited 40 Gracechurch Street London, EC3V 0BT
Taxation adviser	Legal adviser	Depositary
Philip Hare & Associates LLP 6 Snow Hill London, EC1A 2AY	Howard Kennedy LLP 1 London Bridge London, SE1 9BG	Ocorian Depositary (UK) Limited Level 5, 20 Fenchurch Street London, EC3M 3BY

The Company is a member of The Association of Investment Companies (www.theaic.co.uk).

Shareholder information	Financial adviser information
For help relating to dividend payments, shareholdings and share certificates please contact Computershare Investor Services PLC: Tel: 0370 873 5858 (UK National Rate call, lines are open 8.30am – 5.30pm; Mon – Fri, calls are recorded)	For enquiries relating to the performance of the Company, and information for financial advisers, please contact the Business Development team at Albion Capital Group LLP: Email: info@albion.capital
Website: www.investorcentre.co.uk Shareholders can access holdings and valuation information regarding any of their shares held with Computershare by registering on Computershare's website. Shareholders can also contact the Chairman directly on: KAYchair@albion.capital	Tel: 020 7601 1850 (lines are open 9.00am – 5.30pm; Mon – Fri; calls are recorded) Website: www.albion.capital

Please note that these contacts are unable to provide financial or taxation advice.

35 Governance

Contents

6 Strategic

Investment policy and Financial calendar	7
Financial highlights	8
Chairman's statement	10
Strategic report	14
Portfolio of investments	27
Portfolio companies	30

36
38
41
45
52
53
61
65

72 Company information and Financials

Income statement	73
Balance sheet	74
Statement of changes in equity	75
Statement of cash flows	76
Notes to the Financial Statements	77
Notice of Annual General Meeting	92

Strategic

INVESTMENT POLICY

The Company is a Venture Capital Trust and the investment policy is intended to produce a regular and predictable dividend stream with an appreciation in capital value.

Investment policy

The Company will invest in a broad portfolio of higher growth businesses across a variety of sectors of the UK economy including higher risk technology companies. Allocation of assets will be determined by the investment opportunities which become available but efforts will be made to ensure that the portfolio is diversified both in terms of sector and stage of maturity of company.

Funds held pending investment or for liquidity purposes are held as cash on deposit or similar instruments with banks or other financial institutions with high credit ratings assigned by international credit rating agencies.

Risk diversification and maximum exposures

Risk is spread by investing in a number of different businesses within venture capital trust qualifying industry sectors using a mixture of securities. The maximum amount which the Company will invest in a single portfolio company is 15% of the Company's assets at cost, thus ensuring a spread of investment risk. The value of an individual investment may increase over time as a result of trading progress and it is possible that it may grow in value to a point where it represents a significantly higher proportion of total assets prior to a realisation opportunity being available.

The Company's maximum exposure in relation to gearing is restricted to the amount equal to its adjusted capital and reserves.

FINANCIAL CALENDAR

12 April 2024	Record date for first dividend
30 April 2024	Payment date for first dividend
Noon on 4 June 2024	Annual General Meeting
September 2024	Announcement of Half-yearly results for the six months ending 30 June 2024
31 October 2024	Payment date for second dividend (subject to Board approval)

7

FINANCIAL HIGHLIGHTS

0.42p

Basic and diluted return per share for the year ended 31 December 2023 (2022: 0.16p)

2.2%

Shareholder return for the year ended 31 December 2023⁺ (2022: 0.9%)

1.05p

Total tax free dividends per share paid in the year to 31 December 2023 (2022: 2.30p)

20.37p

Net asset value per share as at 31 December 2023 (2022: 20.95p)

Total shareholder return relative to FTSE All-Share Index total return from 1 January 2014 to 31 December 2023 (in both cases with dividends reinvested)



Methodology: Total shareholder return, including original amount invested (rebased to 100 from 1 January 2014), assuming that dividends were reinvested at the net asset value of the Company at the time when the shares were quoted ex-dividend. Tax reliefs and transaction costs are not taken into account.

+This is considered an Alternative Performance Measure, see note 3 on page 17 of the Strategic report for further explanation.

Financial highlights



The diagram above shows the one year, three year, five year and ten year total return to shareholders. This return comprises of dividends paid and the change in net asset value over the relevant periods.

Movements in net asset value

	31 December 2023 pence per share		cember 2022 nce per share
Opening net asset value	20.95		23.05
Capital return	0.26	0.07	
Revenue return	0.16	0.09	
Total return	0.42		0.16
Dividends paid	(1.05)		(2.30)
Impact of share capital movements	0.05		0.04
Net asset value	20.37		20.95

Total shareholder value per share

Total shareholder value per share to 31 December 2023	94.90
Net asset value as at 31 December 2023*	20.37
Total dividends paid to 31 December 2023	74.53
	(pence per share)
	Ordinary shares

*In the period from launch to 1 January 2011, there was a decrease in the net asset value of 83.40 pence per share. In the period from 1 January 2011 to 31 December 2023, the period that Albion Capital have been investment manager, there has been an increase in the net asset value of 3.77 pence per share.

The above financial summary is for the Company, Kings Arms Yard VCT PLC only. Details of the financial performance of the various Quester, SPARK and Kings Arms Yard VCT 2 PLC companies, which have been merged into the Company, can be found at www.albion.capital/funds/KAY under the 'Financial summary for previous funds' section.

The Directors have declared a first dividend of 0.51 pence per share for the year ending 31 December 2024, which will be paid on 30 April 2024 to shareholders on the register on 12 April 2024.



CHAIRMAN'S STATEMENT

Fiona Wollocombe

In the year to 31 December 2023, the Company delivered a positive total return of 0.42 pence per share, which equates to a 2.2% shareholder return. Despite facing a backdrop of macroeconomic and geopolitical uncertainty, which will likely persist in the short-term, the Board continues to be encouraged by the progress being made by many of the portfolio companies, supported by an increase in young companies looking for funding. We expect the continuing digitalisation strategies of corporate and healthcare customers to create attractive long-term investment opportunities, despite the current economic headwinds.



As at 31 December 2023, the net asset value ("NAV") was £105.5 million or 20.37 pence per share, compared to £104.0 million or 20.95 pence per share at 31 December 2022. The total return before taxation was £2.1 million compared to a return of £0.7 million for the previous year. Further details of the progress of a number of our portfolio companies are discussed later in this statement.

In line with the dividend policy targeting payment of around 5% of NAV per annum, the Company paid dividends of 1.05 pence per share during the year to 31 December 2023 (2022: 2.30 pence per share). The 2022 dividend included a special dividend of 1.14 pence per share. The Board is pleased to have declared a first dividend for the financial year ending 31 December 2024 of 0.51 pence per share, being 2.5% of the prevailing NAV, to be paid on 30 April 2024 to shareholders on the register on 12 April 2024.

Investment realisations

The Company had a number of realisations in the year, with proceeds totalling £2.8 million, leading to realised gains of £0.6 million. The most notable exit in the year was the sale of Ophelos, generating £1.5 million in proceeds, and achieving a 2.1x return on cost.

Further details on the investment realisations during the year can be found in the table on page 29.

Investment performance and progress

In spite of the global uncertainties faced, many of our portfolio companies have performed well and this has contributed to the total uplift in value of £3.3 million to the Company's investments for the year.

The top 3 investments by value in the portfolio, Quantexa, Proveca and Egress, which together account for 32.7% of net asset value, have performed well in the year, and their valuations have increased in the year to 31 December 2023. In the year, Quantexa raised an externally led \$129 million Series E fundraising, which completed in April 2023, and continues to perform well (£6.1m uplift), whilst Egress and Proveca have shown strong growth contributing £1.1m and £0.8m uplifts respectively. In contrast, certain portfolio companies have been adversely impacted by the difficult macroeconomic environment, including Black Swan Data (£1.1m write down), Threadneedle Software Holdings (T/A Solidatus) (£0.6m write down) and Brytlyt (£0.6m write down).

The Company has continued to be an active investor during the year with ± 6.5 million invested into portfolio companies, of which ± 2.1 million was invested across five new portfolio companies, all of which are expected to require further investment as the companies prove themselves and grow. The average age of the five new portfolio companies was 2.63 years, illustrating the Company's focus on investing in earlier-stage businesses and building value over the longer term. The new investments during the year were:

OpenDialog	Griòcog	PHASECRAFT	K kennek	æ
£0.8 million (Albion VCTs: £5.0 million) in OpenDialog AI, a provider of AI powered chatbots and virtual assistants	£0.5 million (Albion VCTs: £3.0 million) in Gridcog International, a SaaS platform which provides project modelling software to plan, track and optimise Distributed Energy Resources (DERs) across multiple sites and asset types integrated together	£0.4 million (Albion VCTs: £2.4 million) in Phasecraft, which develops new algorithms to make use of early quantum computers for materials science problems	£0.2 million (Albion VCTs: £1.0 million) in Kennek Solutions, a vertical end to end software for non-bank lenders that allows them to manage the full value chain of lending in a single platform	£0.2 million (Albion VCTs: £1.0 million) in Mondra Global, a software platform to automate environmental product Lifecycle Assessments (LCA), allowing global retailers to measure, manage and importantly reduce carbon emissions of their products in their supply chains

The Company also provided ongoing support to its portfolio in the year, in the form of follow-on funding, with £4.4 million invested across thirteen existing portfolio companies. This included a total of £1.3 million in Proveca, £0.7 million in Gravitee TopCo (T/A Gravitee.io) and £0.6 million in Panaseer.

A full list of the Company's investments and disposals, including their movements in value for the year, can be found in the Portfolio of investments on pages 27 to 29.

Updated NAV announcement after the year end

On 12 March 2024, a NAV update was announced with a 0.52 pence per share uplift, representing a 2.6% increase on the 31 December 2023 NAV. This uplift is a result of terms being agreed for the sale of a company within the portfolio, however there is no certainty that this deal will complete.

Risks and uncertainties

The Company faces significant risks, including higher interest rates, high levels of inflation and the ongoing impact of geopolitical tensions. This complex backdrop is factored into how the Company is managed, including how it manages its cash.

Our investment portfolio, while concentrated mainly in the technology and healthcare sectors, remains diversified in terms of both sub-sector and stage of maturity. The Manager is continually assessing the exposure to these risks for each portfolio company and appropriate actions, where possible, are being implemented. This includes the potential provision of further financial support to portfolio companies where necessary.

A detailed analysis of the principal risks and uncertainties facing the business is shown in the Strategic report on pages 23 to 25.

Share buy-backs

It remains the Board's primary objective to maintain sufficient resources for investment in existing and new portfolio companies and for the continued payment of dividends to shareholders. The Board's policy is to buy back shares in the market, subject to the overall constraint that such purchases are in the Company's interest.

It is the Board's intention for such buy-backs to be in the region of a 5% discount to net asset value, so far as

market conditions and liquidity permit. Details of shares bought back during the year can be found in note 14.

Board continuity

Simon Thorpe was appointed to the Board on 1 September 2023, and brings a wealth of knowledge and experience to the Board. Simon is a qualified Chartered Accountant and former chairman and director of Cambridge Angels with extensive experience of analysing and investing in early-stage public and private companies in the technology and technology enabled healthcare sectors.

After being appointed to the Board and serving as chairman of the Audit and Risk Committee since 2011, Thomas Chambers will be retiring from the Board at the forthcoming Annual General Meeting on 4 June 2024. I would like to take this opportunity to wish him well for the future, and express my thanks on behalf of the Board and shareholders for his significant contribution during his tenure. Simon Thorpe will succeed him as chairman of the Audit and Risk Committee.

More information on the re-election and election of the Directors can be found on page 49.

Albion VCTs Prospectus Top Up Offer

On 16 March 2023, the Board announced the closure of the 2022/23 Top Up Offer having reached its £12.5 million limit.

Your Board, in conjunction with the Boards of four other VCTs managed by Albion Capital Group LLP, published a Prospectus Top Up Offer of new Ordinary shares on 15 December 2023. The Offer launched on 2 January 2024 and the Company announced it had reached its £10.5 million limit on 19 March 2024.

The funds raised by the Company pursuant to the Offer will be added to the cash resources available for investment, putting the Company into a position to take advantage of investment opportunities over the next two to three years.



In spite of the global uncertainties faced, many of our portfolio companies have performed well and this has contributed to the total uplift in value of £3.3 million to the Company's investments for the year.

Annual General Meeting ("AGM")

The AGM will be held virtually at noon on 4 June 2024 via the Lumi platform. Information on how to participate in the live webcast can be found on the Manager's website www.albion.capital/vct-hub/agms-events.

The Board welcome questions from shareholders at the AGM and shareholders will be able to ask questions using the Lumi platform during the AGM. Alternatively, shareholders can email their questions to KAYchair@ albion.capital prior to the Meeting.

Further details on the format and business to be conducted at the AGM can be found in the Directors' report on pages 50 and 51 and in the Notice of the Meeting on pages 92 to 95.

Due to the success and ongoing participation of shareholders at the Albion Shareholders Seminar, there will be another opportunity to meet again at this years event, details of which will be available in due course at www.albion.capital/vct-hub/agms-events.

Audit tender process

Following a formal and rigorous audit tender process, and with the outgoing auditors approaching the maximum period a firm can act as auditor, Johnston Carmichael LLP ("Johnston Carmichael") was appointed as the new Auditor of the Company in October 2023. Johnston Carmichael has conducted the audit of the Annual Report and Financial Statements for the year ended 31 December 2023. Shareholders will be asked to confirm the appointment of Johnston Carmichael at the forthcoming Annual General Meeting.

The Board would like thank BDO for their diligent service over the last 9 years.

Further details on the tender process can be found in the Statement of corporate governance on page 56.

Change of name

In order to closer align with the identity of the other VCTs managed by Albion Capital Group LLP, the Board is pleased to announce a change in the Company's name to Albion KAY VCT PLC, which is expected to take place later this year.

Outlook and prospects

The Board is pleased with the positive return for the year, which highlights the resilience of the Company's portfolio in a challenging climate and supports our emphasis on structural growth trends within the technology and healthcare sectors. We continue to minimise exposure to discretionary consumer expenditure, which should strengthen the Company's resilience during uncertain economic times. The Manager's ability to deploy cash into promising new companies has also been encouraging, with five new investments completed during the year.

There are numerous economic and geopolitical challenges that still lie ahead for our portfolio companies; however, we have confidence in the prospects for the Company's portfolio and its ability to deliver growth in shareholder value in the medium to long term.

Fiona Wollocombe Chairman 19 April 2024

STRATEGIC REPORT

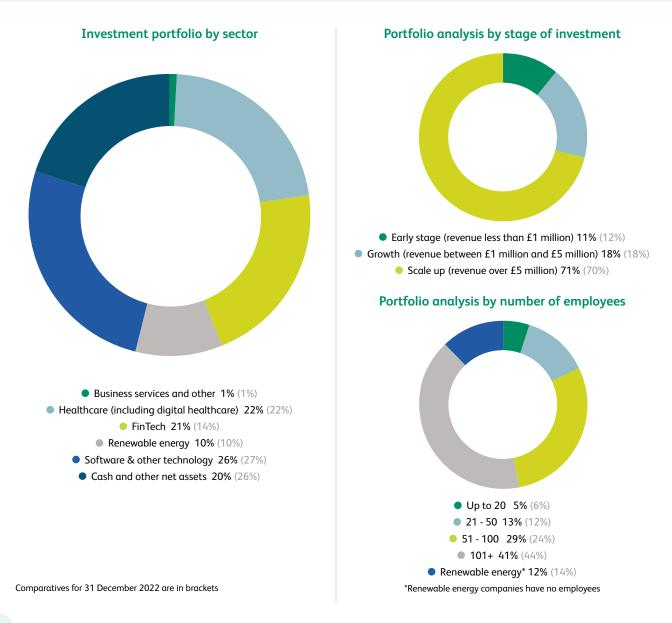
The Company is a Venture Capital Trust and its investment policy can be found on page 7.

Business model

The Company operates as a Venture Capital Trust. This means that the Company has no employees and has outsourced the management of all its operations to Albion Capital Group LLP, including secretarial and administrative services. Further details of the Management agreement can be found on page 18 of this report.

Current portfolio sector allocation

The following pie charts show the split of the portfolio valuation as at 31 December 2023 by: sector; stage of investment; and number of employees. This is a useful way of assessing how the Company and its portfolio is diversified across sector, portfolio companies' maturity measured by revenues and their size measured by the number of people employed. Details of the principal investments made by the Company are shown in the Portfolio of investments on pages 27 and 28.



~ ~ ~ ~ ~

Results and dividends

	£'000
Net capital return for the year ended 31 December 2023	1,321
Net revenue return for the year ended 31 December 2023	815
Total return for the year ended 31 December 2023	2,136
First dividend of 0.52 pence per share paid on 28 April 2023	(2,743)
Second dividend of 0.53 pence per share paid on 31 October 2023	(2,767)
Unclaimed Dividends	8
Transferred from reserves	(3,366)
Net assets as at 31 December 2023	105,490
Net asset value per share as at 31 December 2023	20.37p

Direction of portfolio

The analysis of the Company's investment portfolio shows that it is well diversified and evenly spread across the FinTech, healthcare (including digital healthcare), software and technology and renewable energy sectors.

The cash currently sits at 19% of NAV which the Company will use to support those portfolio companies that require it, as well as to capitalise on any new investment opportunities that arise. The Manager has a deep sector knowledge in healthcare (including digital healthcare), FinTech and enterprise software, and these funds will be invested predominantly into higher growth technology companies within these sectors. In addition, as an extension to the breadth of the Company's technology investing, it intends to make a number of DeepTech investments over the forthcoming years.

Results and dividends

The Company paid dividends of 1.05 pence per share during the year ended 31 December 2023 (2022: 2.30 pence per share, which included a special dividend of 1.14 pence per share). The Board has a variable dividend policy which targets an annual dividend yield of around 5% on the prevailing net asset value. As a result, the Board has declared a first dividend of 0.51 pence per share (2023: 0.52 pence per share) for the year ending 31 December 2024, which will be paid on 30 April 2024 to shareholders on the register on 12 April 2024. As shown in the Income statement on page 73, investment income has increased to £1,498,000 (2022: £1,079,000) due mainly to bank interest increasing to £376,000 (2022: £68,000) and income from fixed term funds increasing to £254,000 (2022: £59,000), both as a result of rising interest rates. This increase was partially offset by dividend income falling to £115,000 (2022: £125,000) and loan stock interest decreasing to £753,000 (2022: £827,000). The gain on investments for the year was £3,306,000 (2022: £2,237,000). The key drivers of this gain are detailed in the Portfolio of investments section on pages 27 to 29.

The total return for the year was £2,136,000 (2022: \pounds 726,000), equating to a return of 0.42 pence per share (2022: 0.16 pence per share).

The Balance sheet on page 74 shows that the net asset value has decreased over the last year to 20.37 pence per share (2022: 20.95 pence per share).

There has been a net cash outflow of £5,983,000 for the year (2022: outflow of £7,666,000), mainly resulting from a high number of investments into new and existing portfolio companies, though lower than in the prior year, and dividends paid during the year. These outflows were offset by the issue of Ordinary shares under the Albion VCTs Top Up Offers 2022/23 and proceeds received from exits in the year.

Cash in bank and at hand at the year end decreased to £20.2 million (2022: £26.2 million), representing 19% (2022: 25%) of net asset value.

Review of business and future changes

A review of the Company's business during the year is set out in the Chairman's statement on pages 10 and 11.

There is a continuing focus on growing the healthcare (including digital healthcare), FinTech and software and other technology sectors. The majority of these investment returns are delivered through equity and capital gains and will be the key driver of success for the Company. Investment income, which is received primarily from our renewable energy investments, is expected to remain steady over the coming years.

Details of significant events which have occurred since the end of the financial year are listed in note 18. Details of transactions with the Manager are shown in note 4.

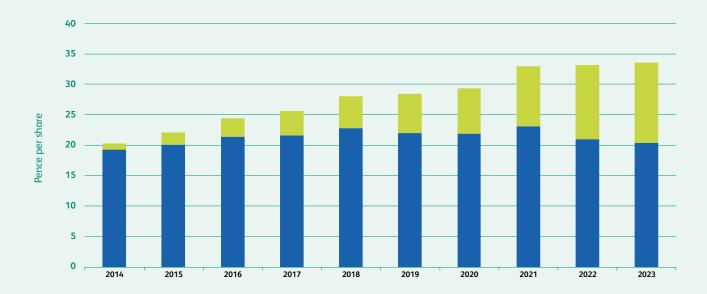
Future prospects

The Company's financial results for the year demonstrate that the portfolio remains well balanced across sectors and risk classes, and is largely weathering the impacts of the ongoing global issues caused as a result of high levels of interest rates and inflation, due in part to the geopolitical tensions, however the full effects of these issues will continue to be felt in years to come. Although there remains much uncertainty, the Board considers that the current portfolio has the potential to deliver long term growth, whilst maintaining a predictable stream of dividend payments to shareholders. Further details on the Company's outlook and prospects can be found in the Chairman's statement on page 13.

Key Performance Indicators ("KPIs") and Alternative Performance Measures ("APMs")

The Directors believe that the following KPIs and APMs, which are typical for Venture Capital Trusts, used in their own assessment of the Company, will provide shareholders with sufficient information to assess how effectively the Company is applying its investment policy to meet its objectives. The Directors are satisfied that the results shown in the following KPIs and APMs give a good indication that the Company is achieving its investment objective and policy.

Net asset value per share and cumulative dividends



(from 1 January 2014 to 31 December 2023)

Methodology: NAV per share is calculated as net assets divided by the number of Ordinary shares in issue (excluding Treasury Shares).

Cumulative dividend from 1 January 2014

Net asset value

1. Total shareholder return relative to FTSE All-Share Index total return

The graph on page 8 shows the Company's total shareholder return relative to the FTSE All-Share Index total return, with dividends reinvested, since 1 January 2014. The FTSE All-Share index is considered a reasonable benchmark as the Company is classed as a generalist UK VCT investor, and this index includes over 600 companies listed in the UK, including small-cap, covering a range of sectors. Details on the performance of the net asset value and return per share for the year are shown in the Chairman's statement.

2. Net asset value per share (APM) and cumulative dividends

The graph on page 16 illustrates the movement in net asset value per share and cumulative dividends paid for the period 1 January 2014 to 31 December 2023.

3. Shareholder value (APM) and shareholder return⁺ (APM)

Total shareholder value since inception (being the NAV plus dividends paid) increased by 0.47 pence per share (2.2% on opening NAV) to 94.90 pence per share for the year ended 31 December 2023.

The table below shows that total shareholder value has increased in 9 out of the last 10 years, with an average return of 6.2% per annum.

4. Dividend distributions

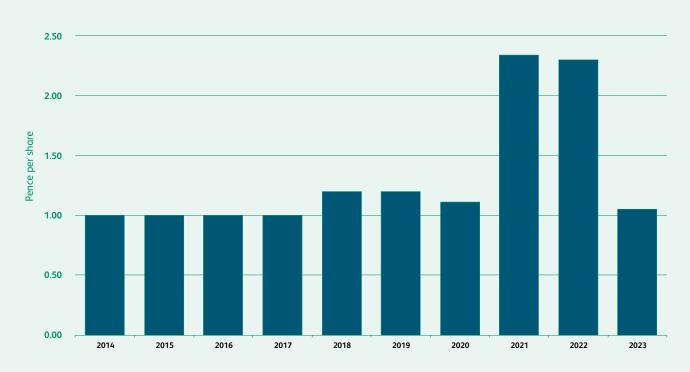
Dividends paid in respect of the year ended 31 December 2023 were 1.05 pence per share (2022: 2.30 pence per share).

The cumulative dividend paid since inception is 74.53 pence per share.

Movement in shareholder value in the year

2014	2015	2016	2017	2018	2019	2020	2021	2022	2023
(0.7%)	9.3%	11.4%	5.6%	11.0%	1.9%	4.2%	16.3%	0.9%	2.2%

+Methodology: Calculated as the movement in total shareholder value for the year divided by the opening net asset value.



Dividends paid in the year

Dividends paid in the year

5. Ongoing charges (APM)

The ongoing charges ratio for the year to 31 December 2023 was 2.43% (2022: 2.43%). The ongoing charges ratio has been calculated using The Association of Investment Companies ("AIC") recommended methodology. This figure shows shareholders the total recurring annual operational expenses (including investment management fees charged to capital reserve) as a percentage of the average net assets attributable to shareholders. The ongoing charges are subject to an annual cap of 3.00%. The Directors expect the ongoing charges ratio for the year ahead to be approximately 2.45%.

6. VCT compliance*

The investment policy is designed to ensure that the Company continues to qualify and is approved as a VCT by HMRC. In order to maintain its status under Venture Capital Trust legislation, a VCT must comply on a continuing basis with the provisions of Section 274 of the Income Tax Act 2007, details of which are provided in the Directors' report on pages 46 and 47.

The relevant tests to measure compliance have been carried out and independently reviewed for the year ended 31 December 2023. These showed that the Company has complied with all tests and continues to do so.

Gearing

As defined by the Articles of Association, the Company's maximum exposure in relation to gearing is restricted to its adjusted share capital and reserves. The Directors do not currently have any intention to utilise gearing for the Company.

Operational arrangements

The Company has delegated the investment management of the portfolio to Albion Capital Group LLP, which is authorised and regulated by the Financial Conduct Authority. Albion Capital Group LLP also provides company secretarial and other accounting and administrative support to the Company.

Management agreement

Under the Investment Management Agreement, Albion Capital Group LLP provides investment management, company secretarial and administrative services to the Company. Albion Capital Group LLP is entitled to an annual management fee of 2% of net asset value of the Company, payable quarterly in arrears, along with an annual administration fee of £50,000.

The aggregate payable for management and administration (normal running costs) are subject to an aggregate annual cap of 3% of the year end closing net asset value, for accounting periods commencing after 31 December 2011.

The Investment Management Agreement can be terminated by either party on 12 months' notice and is subject to earlier termination in the event of certain breaches or on the insolvency of either party.

The Manager is also entitled to an arrangement fee on investment, payable by each portfolio company, of approximately 2% of each investment made and monitoring fees where the Manager has a representative on the portfolio company's board. Further details of the Manager's fee can be found in note 4.

Performance incentive fee

As an incentive to maximise the return to investors, the Manager would receive an incentive fee in the event that the returns exceed minimum target levels.

The performance hurdle is equal to the greater of the starting NAV of 20 pence per share, increased by the increase in RPI plus 2% per annum from the start date of 1 January 2014 (calculated on a simple and not compound basis) and the highest total return for any earlier period after the start date (the 'high watermark'). An annual fee (in respect of each share in issue carrying voting rights on the last day of the financial period) of an amount equal to 15% of any excess of the total return (this being NAV per share plus dividends paid after the start date) as at the end of the relevant accounting period over the performance hurdle will be due to the Manager.

For the year ended 31 December 2023, the total return of the Company since 1 January 2014 (the performance incentive fee start date) was 33.57 pence per share, compared to a performance hurdle rate of 37.42 pence per share, resulting in a shortfall of 3.85 pence per share. As a result, no performance incentive fee is payable to the Manager (2022: £nil).

*VCT compliance is not a numerical measure of performance and thus cannot be defined as an APM.

Evaluation of the Manager

The Board has evaluated the performance of the Manager based on:

- the returns generated by the Company;
- the continuing achievement of the HMRC tests for VCT status;
- the long term prospects of the current portfolio of investments;
- the management of treasury, including use of buy-backs and participation in fund raising; and
- benchmarking the performance of the Manager to other service providers including the performance of other VCTs that the Manager is responsible for managing.

The Board believes that it is in the interests of shareholders as a whole, and of the Company, to continue the appointment of the Manager for the forthcoming year.

Alternative Investment Fund Managers Directive ("AIFMD")

The Board appointed the Manager as the Company's AIFM in 2014 as required by the AIFMD. The Manager is a full-scope Alternative Investment Fund Manager under the AIFMD. Ocorian Depositary (UK) Limited is the appointed Depositary and oversees the custody and cash arrangements and provides other AIFMD duties with respect to the Company.

Consumer Duty

Consumer Duty came into effect from 31 July 2023. These rules set a higher standard of consumer protection in financial services. The Manager as AIFM is within scope of the FCA's Consumer Duty, but the Company itself is not.

The Manager is a manufacturer of the Company's shares as it is a firm that has some influence over design and distribution of the Company's share product. The Manager's latest assessment of value for the Company's shares was completed in December 2023. The value assessment concluded that the Company provides fair value for shareholders. Where the Manager's product review concludes that changes may help deliver better outcomes for consumers, it will recommend these changes to the Board.


Companies Act 2006 Section 172 Reporting

Under Section 172 of the Companies Act 2006, the Board has a duty to promote the success of the Company for the benefit of its members as a whole in both the long and short term, having regard to the interests of other stakeholders in the Company, such as suppliers, and to do so with an understanding of the impact on the community and environment and with high standards of business conduct, which includes acting fairly between members of the Company.

The Board is very conscious of these wider responsibilities in the ways it promotes the Company's culture and ensures, as part of its regular oversight, that the integrity of the Company's affairs is foremost in the way the activities are managed and promoted. This includes regular engagement with the wider stakeholders of the Company and being alert to issues that might damage the Company's standing in the way that it operates. The Board works very closely with the Manager in reviewing how stakeholder issues are handled, ensuring good governance and responsibility in managing the Company's affairs, as well as visibility and openness in how the affairs are conducted.

The Company is an externally managed investment company with no employees, and as such has nothing to report in relation to employee engagement but does keep close attention to how the Board operates as a cohesive and competent unit. The Company also has no customers in the traditional sense and, therefore, there is also nothing to report in relation to relationships with customers.

The table that follows sets out the stakeholders the Board considers most relevant, details how the Board has engaged with these key stakeholders and the effect of these considerations on the Company's decisions and strategies during the year.



Engagement with Stakeholder

Outcomes and decisions based on engagement

Shareholders

The key methods of engaging with Shareholders are as follows:

- Annual General Meeting ("AGM").
- Shareholders' seminar.
- Annual report and Financial Statements, Half-yearly financial report, and Interim management statements.
- RNS announcements for all key decisions including appointment of a new Director, and the publication of a Prospectus.
- Albion Capital website, social media pages, as well as publishing Albion News shareholder magazine.
- Shareholders' views are important and the Board encourages Shareholders to exercise their right to vote on the resolutions at the AGM. The Company's AGM is typically used as an opportunity to communicate with investors, including through a presentation made by the investment management team. The use of the Lumi platform enabled engagement with a wider audience of shareholders from across the country, and gave shareholders the opportunity to ask questions and vote during the virtual AGM last year.
- Shareholders are also encouraged to attend the in person annual Shareholders' Seminar. This year's event took place on 15 November 2023 at the Royal College of Surgeons. The seminar included Proveca and OutThink sharing insights into their businesses and also a Q&A from Albion executives on some of the key factors affecting the investment outlook, as well as a review of the past year and the plans for the year ahead. Representatives of the Board attend the seminar. The Board considers this an important interactive event, and expects to continue to run this in 2024.
- The Board recognises the importance to Shareholders of maintaining a share buyback policy, in order to provide market liquidity, and considered this when establishing the current policy. The Board closely monitors the discount to the net asset value to ensure this is in the region of 5%.
- The Board seeks to create value for Shareholders by generating strong and sustainable returns to provide shareholders with regular dividends and the prospect of capital growth. The Board takes this into consideration when making the decision to pay dividends to Shareholders. The variable dividend policy has resulted in a total of 1.05 pence of dividends paid during the year, which was 5.0% of the opening net asset value.
- During the year, the Board made the decision to participate in the Albion Prospectus Top Up Offer, to raise more funds for deployment into new and existing portfolio companies. The Prospectus was published on 15 December 2023 and the Offer launched to applications on 2 January 2024. The Board carefully considered whether further funds were required, whether the VCT tests would continue to be met, and whether it would be in the interest of Shareholders, before agreeing to publish the Prospectus. On allotment, an issue price formula based on the prevailing net asset value is used to ensure there is no dilution to existing Shareholders.
- Cash management and liquidity of the Company are key quarterly discussions amongst the Board, with focus on deployment of cash for future investments, dividends and share buy-backs.
- Shareholders can contact the Chairman using the email KAYchair@albion.capital.


Manager

The performance of Albion Capital Group LLP is essential to the long term success of the Company, including achieving the investment policy and generating returns to shareholders, as well as the impact the Company has on Environment, Social and Governance practice.

- The Manager meets with the Board at least quarterly to discuss the performance of the Company, and is in regular contact in between these meetings, e.g. to share investment papers for new and follow-on investments. All strategic decisions are discussed in detail and minuted, with an open dialogue between the Board and the Manager.
- The performance of the Manager in managing the portfolio and in providing company secretarial, administration and accounting services is reviewed in detail each year, which includes reviewing comparator engagement terms and portfolio performance. Further details on the evaluation of the Manager, and the decision to continue the appointment of the Manager for the forthcoming year, can be found in this report.
- Details of the Manager's responsibilities can be found in the Statement of corporate governance on page 54.

Engagement with Stakeholder	Outcomes and decisions based on engagement
Suppliers	
The key suppliers with regular engagement from the Manager are: • Auditor • Corporate broker • Depositary • Lawyer • Registrar • VCT taxation adviser	 The Manager is in regular contact with the suppliers and the contractual arrangements with all the principal suppliers to the Company are reviewed regularly and formally once a year, alongside the performance of the suppliers in acquitting their responsibilities. The Board reviews the performance of the providers annually in line with the Manager, and was satisfied with their performance. As outlined in the Chairman's statement, following a formal and rigorous audit tender process, the Company was pleased to announce the appointment of Johnston Carmichael LLP as the Company's Auditor.
Portfolio companies	
The portfolio companies are considered key stakeholders, not least because they are principal drivers of value for the Company. However, as discussed in the Environmental, Social and Governance ("ESG") report on pages 41 to 44, the portfolio companies' impact on their stakeholders is also important to the Company.	 The Board aims to have a diversified portfolio in terms of sector and stage of investment. Further details of this can be found in the pie charts on page 14. In most cases, an Albion executive has a place on the board of a portfolio company, in order to help with both business operation decisions, as well as good ESG practices. The Manager provides access to deep expertise on growth strategy alignment, leadership team hiring, organisational scaling and founder leader development. The Manager ensures good dialogue with portfolio companies, and often puts or events in order to help portfolio companies benefit from the Albion network.
Community and environment	
The Company, with no employees, has no effect itself on the community and environment. However, as discussed above, the portfolio companies' ESG impact is extremely important to the Board.	• The Board receives reports on ESG factors within its portfolio from the Manager as it is a signatory of the United Nations Principles for Responsible Investment ("UN PRI"). Further details of this are set out in the ESG report. ESG, without its specific definition, has always been at the heart of the responsible investing that the Company engages in and in how the Company conducts itself with all of its stakeholders.





Social and community issues, employees and human rights

The Board recognises the requirement under section 414C of the Companies Act 2006 (the "Act") to detail information about social and community issues, employees and human rights; including any policies it has in relation to these matters and effectiveness of these policies. As an externally managed investment company with no employees, the Company has no formal policies in these matters, however, it is at the core of its responsible investment strategy as detailed above.

General Data Protection Regulation

The General Data Protection Regulation ("GDPR") has the objective of unifying data privacy requirements across the European Union. GDPR forms part of the UK law after Brexit, now known as UK GDPR. The Manager continues to take action to ensure that the Manager and the Company are compliant with the regulation.

The Board carries out a regular review of the risk environment in which the Company operates.

Further policies

The Company has adopted a number of further policies relating to:

- Environment
- Global greenhouse gas emissions
- Anti-bribery
- Anti-facilitation of tax evasion
- Diversity

and these are set out in the Directors' report on pages 47 and 48.

Risk management

The Board carries out a regular review of the risk environment in which the Company operates, together with changes to the environment and individual risks. The Board also identifies emerging risks which might impact on the Company. In the year ended 31 December 2023, the most noticeable risks have been the emergence of rising interest rates and inflation, caused in part as a result of the geopolitical tensions, and rising volatility in world markets. The full impacts of these risks are likely to continue to be uncertain for some time.

The Board has carried out a robust assessment of the Company's principal risks, emerging risks and uncertainties, and seeks to mitigate these risks through regular reviews of performance and monitoring progress and compliance. The Board applies the principles detailed in the Financial Reporting Council's Guidance on Risk Management, Internal Control and Related Financial and Business Reporting, in the mitigation and management of these risks. More information on specific mitigation measures for the principal risks, emerging risks and uncertainties are explained in the following table. Possible consequence

Risk assessment during the year **Risk management**

Principal Risks

Risk: Investment, performance, technology and valuation risk

The risk of investment in poor quality businesses, which could reduce the returns to shareholders and could negatively impact on the Company's current and future valuations.

By nature, smaller unquoted businesses, such as those that qualify for Venture Capital Trust purposes, are more volatile than larger, long-established businesses.

Technology related risks are also likely to be greater in early, rather than later, stage technology investments, including the risks of the technology not becoming generally accepted by the market or the obsolescence of the technology concerned, often due to greater financial resources being available to competing companies.

The Company's investment valuation methodology is reliant on the accuracy and completeness of information that is issued by portfolio companies. In particular, the Directors may not be aware of or take into account certain events or circumstances which occur after the information issued by such companies is reported. No change during the year, but remains high due to the economic and geopolitical issues as referred to in the Chairman's statement. To reduce this risk, the Board places reliance upon the skills and expertise of the Manager and its track record over many years of making successful investments in this segment of the market. In addition, the Manager operates a formal and structured investment appraisal and review process, which includes an Investment Committee, comprising investment professionals from the Manager for all investments, and at least one external investment professional for investments greater than £1 million in aggregate across all the Albion managed VCTs. The Manager also invites and takes account of comments from non-executive Directors of the Company on matters discussed at the Investment Committee meetings.

Investments are actively and regularly monitored by the Manager (investment managers normally sit on portfolio company boards), including the level of diversification in the portfolio, and the Board receives detailed reports on each investment as part of the Manager's report at quarterly board meetings. The Board and Manager regularly review the deployment of investments and cash resources available to the Company in assessing liquidity required for servicing the Company's buy-backs, dividend payments and operational expenses. The decision to issue a Prospectus for the 2023/24 Top Up was due to careful analysis of these factors.

The unquoted investments held by the Company are designated at fair value through profit or loss and valued in accordance with the International Private Equity and Venture Capital Valuation Guidelines updated in 2022. These guidelines set out recommendations, intended to represent current best practice on the valuation of venture capital investments. The valuation takes into account all known or knowable material facts at the date of valuation.

Risk: VCT approval risk

The Company must comply with section 274 of the Income Tax Act 2007 which enables its investors to take advantage of tax relief on their investment and on future returns. Breach of any of the rules enabling the Company to hold VCT status could result in the loss of that status.

No change in the year.

To reduce this risk, the Board has appointed the Manager, which has a team with significant experience in Venture Capital Trust management, used to operating within the requirements of the Venture Capital Trust legislation. In addition, to provide further formal reassurance, the Board has appointed Philip Hare & Associates LLP as its taxation adviser, who report quarterly to the Board to independently confirm compliance with the Venture Capital Trust legislation. Each investment in a new portfolio company is also pre-cleared with our professional advisers or H.M. Revenue & Customs. The Company monitors closely the extent of qualifying holdings and addresses this as required.

Possible consequence	Risk assessment during the year	Risk management
Risk: Regulatory and compliance r	isk	
The Company is listed on The London Stock Exchange and is required to comply with the rules of the Financial Conduct Authority, as well as with the Companies Act, Accounting Standards and other legislation. Failure to comply with these regulations could result in a delisting of the Company's shares, or other penalties under the Companies Act or from financial reporting oversight bodies.	No change in the year.	Board members and the Manager have experience of operating at senior levels within or advising quoted companies. In addition, the Board and the Manager receive regular updates on new regulation from its auditor, lawyers and other professional bodies. The Company is subject to compliance checks through the Manager's compliance officer, and any issues arising from compliance or regulation are reported to its own board every two months. These controls are also reviewed as part of the quarterly Board meetings, and also as part of the review work undertaken by the Manager's compliance officer. The report on controls is also evaluated by the internal auditors. The Government has announced its intention to extend the VCT sunset clause to 2035. This will help to enable the Company to continue supporting its portfolio of high growth companies.
Risk: Operational and internal con	trol risk	
The Company relies on a number of third parties, in particular the Manager, for the provision of investment management and administrative functions. Failures in key systems and controls within the Manager's business could put assets of the Company at risk or result in reduced or inaccurate information being passed to the Board or to shareholders.	No change in the year.	The Company and its operations are subject to a series of rigorous internal controls and review procedures exercised throughout the year. The Board receives reports from the Manager on its internal controls and risk management. The Audit and Risk Committee reviews the Internal Audit Reports prepared by the Manager's internal auditors, Azets and has access to their internal audit partner to whom it can ask specific detailed questions in order to satisfy itself that the Manager has strong systems and controls in place including those in relation to business continuity and cyber security, as mentioned below. Ocorian Depositary (UK) Limited is the Company's Depositary, appointed to oversee the custody and cash arrangements and provide other AIFMD duties. The Board reviews the quarterly reports prepared by Ocorian Depositary (UK) Limited to ensure that the Manager is adhering to its policies and procedures as required by the AIFMD. In addition, the Board annually reviews the performance of its key service providers, particularly the Manager, to ensure they continue to have the necessary expertise and resources to deliver the Company's investment objective and policy. The Manager and other service providers have also demonstrated to the Board that there is no undue reliance placed upon any one individual.
Risk: Cyber and data security risk		
A cyber-attack on one of the Company's third party suppliers could result in the security of, potentially sensitive, data being compromised, leading to financial loss, disruption or damage to the reputation of the Company.	No change in the year.	The Manager outsources some of its IT services, including hardware and software procurement, server management, backup provision and day-to-day support through an outsourcing arrangement with an IT consultant. In house IT support is also provided. In addition, the Manager also has a business continuity plan which includes off-site storage of records and remote access provisions. This is revised and tested annually and is also subject to Compliance, Group Risk and Internal Audit reporting. Penetration tests are also carried out to ensure that IT systems are not susceptible to any cyber-attacks. The Manager's Internal Auditor performs reviews on IT general

The Manager's Internal Auditor performs reviews on IT general controls and data confidentiality and makes recommendations where necessary. The 2023 internal audit focused specifically on IT systems.

Possible consequence	Risk assessment during the year	Risk management				
Risk: Economic, political and social risk						
Changes in economic conditions, including, for example, interest rates, rates of inflation, industry conditions, competition, political and diplomatic events, and other factors could substantially and adversely affect the Company's prospects in a number of ways. This also includes risks of social upheaval, including from infection and population re-distribution, as well as economic risk challenges as a result of healthcare pandemics/ infection.	Increased in the year, due to the continued high levels of inflation and interest rates and new areas of geopolitical tensions.	The Company invests in a diversified portfolio of companies across a number of industry sectors and in addition often invests in a mixture of instruments in portfolio companies and has a policy of minimising any external bank borrowings within portfolio companies. At any given time, the Company has sufficient cash resources to meet its operating requirements, including share buy-backs and follow-on investments. In common with most commercial operations, exogenous risks over which the Company has no control are always a risk and the Company does what it can to address these risks where possible, not least as the nature of the investments the Company makes are long term. The Board and Manager are continuously assessing the resilience of the portfolio, the Company and its operations and the robustness of the Company's external agents, as well as considering longer term impacts on how the Company might be positioned in how it invests and operates. Ensuring liquidity in the portfolio to cope with exigent and unexpected pressures on the finances of the portfolio and the Company is an important part of the risk mitigation in these uncertain times. The portfolio is structured as an all-weather portfolio with c.65 companies which are diversified as discussed above. Exposure is relatively small to at-risk sectors that include leisure, hospitality, retail and travel.				
Risk: Liquidity risk						
The Company may not have sufficient cash available to meet its financial obligations. The Company's portfolio is primarily in smaller unquoted companies, which are inherently illiquid as there is no readily available market, and thus it	No change in the year.	To reduce this risk, the Board reviews the Company's three year cash flow forecasts on a quarterly basis. These include potential investment realisations (which are closely monitored by the Manager), Top Up Offers, dividend payments and operational expenditure. This ensures that there are sufficient cash resources available for the Company's liabilities as they fall due.				

Emerging Risks

value at short notice.

may be difficult to realise their fair

Risk: Environmental, social and governance ("ESG") risk

An insufficient ESG policy could No change in the The Manager is a signatory of the UN PRI and the Board lead to an increased negative is kept appraised of the evolving ESG policies at quarterly year. impact on the environment, Board meetings. Full details of the specific procedures and risk including the Company's carbon mitigation can be found in the ESG report on pages 41 to 44. footprint. Non-compliance with These procedures ensure that this increased risk continues to be reporting requirements could lead mitigated where possible. to a fall in demand from investors, Whilst the Company itself has limited impact on climate change, reputational damage and due to no employees nor greenhouse gas emissions, the Board penalties. Climate risks could also works closely with the Manager to ensure the Manager themselves negatively impact on the value of are working towards reducing their impact on the environment, portfolio investments. and that the Manager takes account of ESG factors, including climate change, when making new investment decisions. With specific respect to the Company, a key operation is increasing the use of electronic communications with Shareholders, where that

preference has been specified.

Viability statement

In accordance with the FRC UK Corporate Governance Code published in 2018 and provision 36 of the AIC Code of Corporate Governance, the Directors have assessed the prospects of the Company over three years to 31 December 2026. The Directors believe that three years is a reasonable period in which they can assess the ability of the Company to continue to operate and meet its liabilities as they fall due. This is the period used by the Board as part of its strategic planning process, which includes: the estimated timelines for finding, assessing and completing investments; the potential impact of any new regulations; and the availability of cash.

The Board has carried out a robust assessment of the principal and emerging risks facing the Company, including those that could threaten its business model, future performance, solvency or liquidity, and focused on the major factors which affect the economic, regulatory and political environment. The Board carefully assessed, and were satisfied with, the risk management processes in place to avoid or reduce the impact of these risks. The Board has carried out robust stress testing of cashflows which included; factoring in higher levels of inflation when budgeting for future expenses, only including proceeds from investment disposals where there is a high probability of completion, whilst also assessing the resilience of investee companies given the current decline in the global economy, including the requirement for any future financial support.

The Board has additionally considered the ability of the Company to comply with the ongoing conditions to ensure it maintains its VCT qualifying status under its current investment policy. As a result of the Board's quarterly valuation reviews, it has concluded that the portfolio is well balanced and geared towards delivering long term growth and strong returns to shareholders.

The Board has concluded that there is a reasonable expectation that the Company will be able to continue in operation and meet its liabilities as they fall due over the three year period to 31 December 2026. The Board is mindful of the ongoing risks and will continue to ensure that appropriate safeguards are in place, in addition to monitoring the quarterly cashflow forecasts to ensure the Company has sufficient liquidity.

Companies Act 2006

This Strategic report of the Company for the year ended 31 December 2023 has been prepared in accordance with the requirements of section 414A of the Companies Act 2006 (the "Act"). The purpose of this report is to provide Shareholders with sufficient information to enable them to assess the extent to which the Directors have performed their duty to promote the success of the Company in accordance with Section 172 of the Act.

For and on behalf of the Board

Fiona Wollocombe

Chairman 19 April 2024

PORTFOLIO OF INVESTMENTS

			As at 3	1 December	r 2023	As at 3	1 December	2022	
Fixed asset investments	% voting rights	% voting rights held by all Albion managed VCTs	Cost ⁽¹⁾ £'000	Cumulative movement in value £'000	Value £'000	Cost ⁽¹⁾ £'000	Cumulative movement in value E 000	Value £'000	Change in value for the year $^{(2)}E'000$
Quantexa	1.3	8.5	1,329	13,945	15,274	1,329	7,797	9,126	6,148
Proveca	13.3	44.5	3,559	8,245	11,804	2,259	7,413	9,672	832
Egress Software Technologies	4.8	24.7	1,644	5,782	7,426	1,644	4,717	6,361	1,065
Chonais River Hydro	6.5	50.0	2,428	520	2,948	2,428	893	3,321	(373)
Gravitee Topco (T/A Gravitee.io)	4.1	20.2	2,278	400	2,678	1,561	400	1,961	-
Oviva	1.6	12.2	1,489	931	2,420	1,489	885	2,374	46
The Evewell Group	4.4	33.0	1,057	887	1,944	1,057	941	1,998	(54)
Healios	5.1	33.5	1,894	6	1,900	1,591	417	2,008	(411)
Runa Network	1.9	14.9	1,575	279	1,854	1,164	209	1,373	70
The Street by Street Solar Programme	10.0	50.0	1,040	804	1,844	1,040	874	1,914	(70)
Academia	2.3	2.3	351	1,357	1,708	351	1,256	1,607	101
Regenerco Renewable Energy	9.8	50.0	988	513	1,501	988	641	1,629	(128)
Toqio FinTech Holdings	2.1	10.4	1,498	-	1,498	1,498	-	1,498	-
Panaseer	1.9	14.9	1,147	334	1,481	510	370	880	(37)
Accelex Technology	3.3	15.4	953	453	1,406	630	-	630	453
Peppy Health	1.5	8.7	1,359	-	1,359	1,359	-	1,359	-
TransFICC	2.7	14.7	1,305	-	1,305	1,305	148	1,453	(148)
Celoxica Holdings	3.5	3.5	513	705	1,218	513	926	1,439	(221)
Seldon Technologies	3.4	22.7	1,178	-	1,178	1,026	-	1,026	-
Alto Prodotto Wind	11.1	50.0	670	440	1,110	738	461	1,199	13
NuvoAir Holdings	2.4	11.2	971	81	1,052	971	469	1,440	(388)
Cantab Research (T/A Speechmatics)	1.1	12.1	898	89	987	898	284	1,182	(195)
Symetrica	3.7	4.8	835	128	963	685	19	704	109
Dragon Hydro	17.2	30.0	554	399	953	590	380	970	20
Convertr Media	3.0	26.6	482	451	933	482	461	943	(10)
Sift	42.1	42.1	2,256	(1,370)	886	2,256	(1,086)	1,170	(284)
GX Molecular (T/A CS Genetics)	3.0	14.8	871	-	871	871	-	871	-
Elliptic Enterprises	0.5	5.9	845	1	846	750	-	750	1
OpenDialog	2.8	16.7	842	-	842	-	-	-	-
Threadneedle Software Holdings (T/A Solidatus)	1.5	11.5	917	(78)	839	917	558	1,475	(636)
Gharagain River Hydro	5.0	50.0	620	161	781	620	212	832	(51)
uMedeor (T/A uMed)	3.4	21.4	641	77	718	228	2	230	76
PerchPeek	3.6	13.6	1,142	(456)	686	1,142	-	1,142	(456)
OutThink	2.6	13.9	644	-	644	644	-	644	-
PeakData	2.3	11.2	1,009	(399)	610	1,009	76	1,085	(475)
Diffblue	2.6	12.9	597	-	597	597	-	597	-

			As at 3	1 Decembe	r 2023	As at 3	1 December	[.] 2022	
Fixed asset investments	% voting rights	% voting rights held by all Albion managed VCTs	Cost ⁽¹⁾ £'000	Cumulative movement in value £'000	Value £'000	Cost ⁽¹⁾ £'000	Cumulative movement in value £'000	Value £'000	Change in value for the year ⁽²⁾ £'000
AVESI	14.8	50.0	484	109	593	484	163	647	(54)
Beddlestead	5.1	49.0	606	(36)	570	606	(49)	557	13
PetsApp	2.7	13.6	497	-	497	497	-	497	-
Gridcog International	2.5	15.9	467	-	467	-	-	-	-
InCrowd Sports	2.1	17.2	321	134	455	321	134	455	-
Aridhia Informatics	2.1	21.6	409	40	449	409	98	507	(58)
Locum's Nest	3.8	25.6	452	(10)	442	452	205	657	(215)
5Mins AI	2.2	11.1	398	-	398	398	-	398	-
Phasecraft	0.6	4.2	378	-	378	-	-	-	-
Greenenerco	8.6	50.0	201	140	341	220	142	362	8
Ramp Software	1.7	10.2	255	-	255	255	-	255	-
Koru Kids	1.4	8.3	442	(204)	238	430	(68)	362	(136)
Cisiv	2.1	21.1	277	(54)	223	277	(112)	165	58
Tem Energy	1.6	9.5	206	-	206	206	-	206	-
Imandra	1.0	8.1	138	60	198	138	69	207	(9)
Neurofenix	2.7	14.8	552	(387)	165	552	-	552	(387)
Erin Solar	5.7	50.0	160	(3)	157	160	4	164	(7)
Mondra Global	0.1	0.8	156	-	156	-	-	-	-
Kennek Solutions	0.5	3.3	155	-	155	-	-	-	-
Arecor Therapeutics PLC ⁽³⁾	0.3	1.8	97	44	141	231	206	437	(42)
Regulatory Genome Development	1.1	5.4	173	(36)	137	156	-	156	(36)
Anthropics Technology	13.8	13.8	19	90	109	19	121	140	(31)
InFact Systems (T/A InFact)	1.7	10.0	90	-	90	90	-	90	-
Brytlyt	3.4	14.8	713	(626)	87	679	-	679	(626)
Harvest AD	-	-	70	6	76	70	7	77	(1)
Black Swan Data	3.2	20.2	2,002	(1,971)	31	2,002	(894)	1,108	(1,077)
Mirada Medical	0.6	15.0	390	(375)	15	390	(375)	15	-
Xention	10.6	10.6	38	(28)	10	38	(28)	10	-
Other holdings (2 companies)			2	-	2	2	-	2	-
Total fixed asset investments			52,527	31,578	84,105	46,222	29,346	75,568	2,397

(1) Amounts shown as cost represent the acquisition cost in the case of investments originally made by the Company and/or the valuation attributed to the investments acquired from Quester VCT 2 plc and Quester VCT 3 plc at the date of the merger in 2005, and those acquired from Kings Arms Yard VCT 2 PLC at the merger on 30 September 2011, plus any subsequent acquisition costs, as reduced in certain cases by amounts written off as representing an impairment in value.

(2) As adjusted for additions and disposals during the year.

(3) AIM listed entity.

The comparative cost and valuations for 31 December 2022 do not agree to the Annual Report and Financial Statements for the year ended 31 December 2022 as the above list does not include brought forward investments that were fully disposed of in the year.

Portfolio of investments

Realisations in the year to 31 December 2023	Cost £'000	Opening carrying value £'000	Disposal proceeds £'000	Realised (loss)/gain £'000	Gain/(loss) on opening value £'000
Disposals:					
Ophelos	724	724	1,488	764	764
Arecor Therapeutics PLC	134	252	239	105	(13)
Zift Channel Solutions	320	118	168	(152)	50
uMotif	979	103	1	(978)	(102)
Forward Clinical (T/A Pando)	184	-	-	(184)	-
ErgoMed PLC	-	1	-	-	(1)
Limitless Technology	383	193	-	(383)	(193)
Loan stock repayments and other:					
Proveca	533	533	564	31	31
Alto Prodotto Wind	68	102	102	34	-
uMedeor (T/A uMed)	76	78	80	4	2
Dragon Hydro	37	37	37	-	-
Greenenerco	19	28	28	9	-
Escrow adjustments and other*	-	-	65	65	65
Total	3,457	2,169	2,772	(685)	603

*These comprise fair value movements on deferred consideration on previously disposed investments and expenses which are incidental to the purchase or disposal of an investment.

	£'000
Total change in value of investments for the year	2,397
Movement in loan stock accrued interest	44
Unrealised gains sub-total	2,441
Realised gains	603
Unwinding of discount on deferred consideration	262
Total gains on investments as per Income statement	3,306

PORTFOLIO COMPANIES



TOP TEN

Quantexa has developed an analytics platform which offers entity resolution, network analytics and automated decisioning at massive scale in real time. This capability is used to fight financial crime and reduce fraud. Quantexa now counts many of the world's largest banks, insurers and governments among its clients.

Audited results for year ended:					
	31 March 2023 £'000	31 March 2022 £'000			
Turnover	57,858	37,177			
LBITDA	(54,418)	(26,228)			
Loss before tax	(54,211)	(26,874)			
Net assets	35,725	85,147			

Investment informati	on	£'000
Income recognised in th	ne year	-
Total cost		1,329
Valuation		15,274
Voting rights		1.3%
Voting rights held by all managed VCTs	Albion	8.5%
Basis of valuation	investm	and price of recent ent (calibrated and ed for impairment)

quantexa

www.quantexa.com

Proveca is a specialty pharmaceutical company focused on children's medicines. The company is addressing a significant need in developing drugs that are specifically formulated for children, taking advantage of a supportive regulatory regime and market protection throughout Europe. Its first product for chronic drooling was launched in 2017. It has a pipeline of drugs focused on neurology, immunology and cardiovascular that it expects to reach the market over the next three years.

Filleted audited results for year ended:					
	31 July	31 July			
	2022	2021			
£'000					
Net liabilities	(2,545)	(2,731)			

Investment information	£'000
Income recognised in the year	-
Total cost	3,559
Valuation	11,804
Voting rights	13.3%
Voting rights held by all Albion managed VCTs	44.5%
Basis of valuation	Revenue multiple



3

Egress Software Technologies has developed a secure communication platform that uses encryption and machine learning to secure content shared via email and other applications. Egress serves organisations and small enterprise customers in the public sector, legal, healthcare, financial services and defence sectors.

Audited results	Audited results for year ended:					
	31 December	31 December				
	2022	2021				
	£'000	£'000				
Turnover	27,127	21,890				
LBITDA	(9,276)	(8,106)				
Loss before tax	(10,177)	(8,612)				
Net liabilities	(17,392)	(8,537)				

Investment information	£'000
Income recognised in the year	-
Total cost	1,644
Valuation	7,426
Voting rights	4.8%
Voting rights held by all Albion managed VCTs	24.7%
Basis of valuation	Revenue multiple

www.egress.com

C egress

Chonais River Hydro is a 2MW hydropower scheme near Loch Carron in the Scottish Highlands. It is a run-of-river scheme, taking water from a small river via an intake on the mountainside. The scheme is low visual impact with the only visible components being a small intake and a powerhouse, both of which are built using local material. It generates enough electricity to power approximately 2,000 homes. It benefits from inflation-protected renewable subsidies for a period of 20 years. The scheme was commissioned in 2014 and has been generating successfully since.

/.	

Filleted audited results for year ended:		
	30 September	30 September
	2022	2021
	£'000	£'000
Net liabilities	(182)	(163)

Investment information	1 £'000	
Income recognised in the	year 224	
Total cost	2,428	
Valuation	2,948	
Voting rights	6.5%	
Voting rights held by all A managed VCTs	lbion 50.0%	
Basis of valuation (s	Discounted cash flow (supported by third party valuation)	

www.greenhighland.co.uk

Gravitee Topco (T/A Gravitee.io) is an open sources API management platform that enables enterprises to manage their APIs through their lifecycle (from design to publishing to controlling access and security).

Filleted audited results for year ended:		
31 December 31 Decembe		
	2022	2021
	£'000	£'000
Net assets	6,522	4,234

Investment inform	ation	£'000
Income recognised i	n the year	-
Total cost		2,278
Valuation		2,678
Voting rights		4.1%
Voting rights held by managed VCTs	all Albion	20.2%
Basis of valuation	Cost and price of ((calibrated)	recent investment and reviewed for impairment)

gravitee.io

Ovivaľ

www.oviva.com

Oviva is the category leader in Europe for digital, reimbursed dietetic care. The company sells digital and technology-led services solutions for conditions such as diabetes and obesity. It consistently demonstrates best-in-class outcomes helping its clients save costs and improve patient well-being. It is active in the UK, Germany, France and Switzerland.

Audited results for year ended:		
	31 December	31 December
	2022	2021
	£'000	£'000
Turnover	14,123	7,531
LBITDA	(14,124)	(9,468)
Net assets	43,084	61,700

Investment inform	ation	£'000
Income recognised i	n the year	-
Total cost		1,489
Valuation		2,420
Voting rights		1.6%
Voting rights held by managed VCTs	all Albion	12.2%
Basis of valuation	Cost and price of recent investment (calibrated and reviewed for impairment)	

The Evewell Group owns and operates private women's health centres of excellence with one clinic open on Harley Street and another in Hammersmith, both focusing on fertility and IVF treatment but uniquely also covering all aspects of a woman's gynaecological health.

Filleted audited results for year ended:		
	31 December 31	1 December
	2022	2021
	£'000	£'000
Net liabilities	(1,478)	(978)

Investment information	£'000
Income recognised in the year	88
Total cost	1,057
Valuation	1,944
Voting rights	4.4%
Voting rights held by all Albion managed VCTs	33.0%
Basis of valuation	Earnings multiple



8

Healios is an online platform delivering family centric psychological care primarily to children and adolescents. The Company provides assessment, treatment and early intervention for a variety of mental health conditions.



www.healios.org.uk

	31 December	31 December
	2022	2021
	£'000	£'000
Turnover	18,754	10,843
LBITDA	(8,438)	(5,439)
Loss before tax	(7,561)	(5,625)
Net (liabilities)/ assets	(6,308)	50

Investment inform	ation	£'000
Income recognised i	in the year	-
Total cost		1,894
Valuation		1,900
Voting rights		5.1%
Voting rights held by managed VCTs	/ all Albion	33.5%
Basis of valuation	asis of valuation Cost and price of recent investmer (calibrated and reviewed for impairment	

Runa Network provides a cloud platform and an API that enables corporates to purchase digital gift cards and issue digital payouts to employees and customers. This can be done for a variety of use cases such as HR (employee benefits/rewards), marketing (customer acquisition/activation), loyalty and disbursements. It has built unique technology and direct integrations with over a thousand brands and retailers on the supply side.

Audited results for year ended:		
	31 December	31 December
	2022	2021
	£'000	£'000
Turnover	34,069	32,642
LBITDA	(8,841)	(5,032)
Loss before tax	(9,054)	(5,245)
Net assets	9,967	2,793

Investment inform	ation	£'000
Income recognised i	n the year	-
Total cost		1,575
Valuation		1,854
Voting rights		1.9%
Voting rights held by all Albion managed VCTs		14.9%
Basis of valuation	Cost and price of recent investment (calibrated and reviewed for impairment)	



9

10

The Street by Street Solar Programme owns and operates solar PV systems on circa 600 privately owned homes in England and Wales. It provides free and clean electricity to those homes, and benefits from inflation-protected renewable subsidies for a period of 20 to 25 years. Most of the PV systems were commissioned in 2011 and 2012.

Filleted audited results for year ended:		
30 November	30 November	
2022	2021	
£'000	£'000	
(927)	(860)	
	30 November 2022 £'000	

Investment information		£'000
Income recognised in the year		112
Total cost		1,040
Valuation		1,844
Voting rights		10.0%
Voting rights held by all Albion managed VCTs		50.0%
Basis of valuation	Discounted cash flow (supported by third party valuation)	

Governance

THE BOARD OF DIRECTORS

The Board provides a wide range of relevant experience and skills and good diversity in its membership. Each member of the Board has demonstrated sufficient time capacity to meet the commitments required in preparing for, attending and participating in periodic board meetings and for all the activities that take place between formal board meetings as an important part of the process of oversight and constructive challenge from an independent board of an investment company. The Board works closely together and reviews succession and allocation of responsibilities on a regular basis.



The following are the Directors of the Company, all of whom operate in a non-executive capacity.





Fiona Wollocombe (Chairman), appointed 1 May 2019, appointed Chairman 10 June 2021, has been a non-executive director for a number of companies in the VCT sector including being chairman of Artemis VCT PLC and a director of Maven Income and Growth VCT PLC. She is chairman of Amati AIM VCT PLC and also a trustee of the Scottish Ballet Endowment Fund. Her previous career was in equity capital markets at NatWest Markets/Deutsche Bank.

Thomas Chambers (Chairman of the Audit and Risk Committee), appointed as Director and Chairman of the Audit and Risk Committee 3 October 2011, has had a range of industry and venture capital roles giving insight into, in particular, the technology and communications sectors. He is currently chairman of Propel London (recruitment), a trustee of UCAS (Universities and Colleges Admissions Service) and an adviser to a number of private companies. Until February 2018 he was chairman of First Utility. Previously, he played a significant role in the creation of the first Smartphones as CFO and Head of Software Engineering at mobile operating system provider Symbian. He was also CFO of Robert Walters and spent six years in corporate finance at Dresdner Kleinwort Benson after a five year career with Price Waterhouse. He is a Fellow of the Institute of Chartered Accountants, an Associate of the Association of Corporate Treasurers, a Fellow of the Institute of Engineering and Technology and is an honorary Doctor of the University of Surrey.



Swarupa Pathakji, appointed 1 November 2021, has extensive experience across the financial sector, with an in-depth understanding of investment in growth companies and experience in exits and valuations. She qualified as a chartered accountant at Deloitte before spending time in mergers and acquisitions at Merrill Lynch. She moved to Duke Street, a mid-market Private Equity firm, in 2007 and has served as a non-executive director on the boards of a number of companies across multiple sectors. She is currently non-executive director of OFS (DS) Holdings Ltd, where she is chair of the audit committee.



Simon Thorpe, appointed 1 September 2023, is a qualified Chartered Accountant and former chairman and director of Cambridge Angels with extensive experience of analysing and investing in early-stage public and private companies in the technology and technology enabled healthcare sectors. His previous roles include Chief Operating Officer for European Equity Research and UBS Global Equity Research.

All of the Directors are non-executive and independent of the Manager, Albion Capital Group LLP, and are members of the Audit and Risk Committee, of which **Thomas Chambers** is Chairman.

All Directors are members of the Nomination Committee and Swarupa Pathakji is Chairman.

All Directors are members of the Remuneration Committee and Swarupa Pathakji is Chairman.

Thomas Chambers is the Senior Independent Director.

THE MANAGER

Albion Capital Group LLP, is authorised and regulated by the Financial Conduct Authority and is the Manager of Kings Arms Yard VCT PLC. Established in 1996, Albion Capital is an independent investment firm providing investors with access to entrepreneurs who build enduring businesses.


The following are specifically responsible for the management and administration of the Venture Capital Trusts managed by Albion Capital Group LLP:



Will Fraser-Allen, BA (Hons), FCA, has been managing partner since 2019 and chairs the investment committee. He is on the Board of the AIC and sits on the Venture Capital Committee of the BVCA. He joined Albion in 2001 and became deputy managing partner in 2009. He qualified as a chartered accountant and has a BA in History from Southampton University.



Patrick Reeve, MA, FCA, was formerly the managing partner of Albion Capital and became chairman in 2019. He is a director of Albion Technology and General VCT, Albion Enterprise VCT and Albion Development VCT. He joined Close Brothers Group PLC in 1989 before establishing Albion Capital (formerly Albion Ventures LLP) in 1996. Patrick qualified as a chartered accountant and has an MA in Modern Languages from Oxford University.



Dr. Andrew Elder, MA, FRCS, practised as a neurosurgeon before starting his career in investment. He heads up the healthcare investment team and became deputy managing partner in 2019. He joined Albion in 2005 and became a partner in 2009. He has an MA plus Bachelor of Medicine and Surgery from Cambridge University. He is a Fellow of the Royal College of Surgeons (England).



Vikash Hansrani, BA (Hons), FCA, is a partner and oversees the finance and administration of all funds under Albion's management. He qualified as a chartered accountant with RSM before joining Albion in 2010. He has a BA in Accountancy & Finance from Nottingham Business School.

The Manager



Valerie Aelbrecht, MSc, MSc, joined as investment associate in 2022. She was at Cherry Ventures after being a founder and operator for 8 years in the FoodTech space. She holds an MSc in Applied Economics from the University of Antwerp and an MSc in International Business Management & Entrepreneurship from Kingston University.



Dr. Leigh Brody, PHD, joined as Investment Manager in 2021 and focuses on transformative technologies and therapeutics opportunities emerging from UCL. She has over a decade of experience as a startup founder, gained her PhD in Biochemistry from Imperial College London, and also holds a BSc in Biochemistry from Simmons University.



Adam Chirkowski, MA (Hons), is an investment director focusing on B2B and ClimateTech investments. Prior to joining Albion in 2013, he spent five years working in corporate finance at Rothschild. He holds a first-class degree in Industrial Economics and a Masters in Corporate Strategy and Governance from Nottingham University.



Emil Gigov, BA (Hons), FCA, is a partner focusing on B2B SaaS businesses. He joined Albion in 2000 and became a partner in 2009. He graduated from the European Business School, London, with a BA in European Business Administration.



Dr. Molly Gilmartin, BA, joined in 2022 as an investment manager from McKinsey & Company. Before that, she was Chief Commercial Officer of Induction Healthcare Group which completed an IPO on AIM in 2019. Before this she was a founding team member of start-up Pando and an NHS Clinical Entrepreneur as a medical doctor.



David Grimm, MSc, is a partner focusing on DeepTech investments. He joined Albion in 2016 as investment manager and was made partner in 2023. David has spent 10 years investing in early-stage technology-differentiated opportunities, including 4 years at Spark Ventures prior to joining Albion. He holds an MSc in Natural Sciences.



Ed Lascelles, BA (Hons), heads up the technology investment team. He joined in 2004 having started his career advising public companies and became a partner in 2009. He holds a firstclass honours degree in Philosophy from UCL.



Paul Lehair, MSc, MA, is an investment director who joined in 2019 having spent five years at Citymapper. He also worked at Viagogo and in M&A at Citigroup. He holds a dual Masters' degree in European Political Economy from the LSE and Political Science and Sciences Po Paris.

The Manager



Catriona McDonald, BA (Hons), is an investment director specialising in technology investing. She joined in 2018 from Goldman Sachs where she worked on IPOs, M&A and leveraged buyouts in New York and London. She graduated from Harvard University, majoring in Economics.



Kibriya Rahman, MMath, joined as investment associate in 2022. He was previously at Funding Circle and Formula 1. Before this, he worked at OC&C Strategy Consultants. He graduated from Oxford University with an MMath degree.



Jane Reddin, BA (Hons), heads up the platform team. She joined Albion in 2020 and became partner in 2022. Prior to Albion, she spent six years as Talent Advisor at Balderton Capital and then co-founded The Talent Stack. She graduated from Durham University with a BA in French and German.



Dr. Christoph Ruedig,

MBA, is a partner focusing on digital health. He originally practiced radiology and was responsible for M&A in healthcare at GE and venture capital with 3i. He joined Albion in 2011 and became a partner in 2014. He holds a degree in medicine from Ludwig-Maximilians University and an MBA from INSEAD.



Nadine Torbey, MSc, BEng, is an investment director who joined in 2018 from Berytech Fund Management. She holds a BSc in Electrical and Computer Engineering from the American University of Beirut and an MSc in Innovation Management and Entrepreneurship from Brown University.



Robert Whitby-Smith, BA (Hons), FCA, is a partner focusing on software investing. His background was in corporate finance at KPMG, CSFB and ING Barings, after qualifying as a chartered accountant. He joined Albion in 2005 and became a partner in 2009. He graduated from Reading University with a BA in History.



Jay Wilson, MBA, MMath, is a partner focusing on FinTech. He joined in 2019 from Bain & Co, where he had been a consultant since 2016, and became partner in 2023. Prior to this he graduated from the London Business School with an MBA having spent eight years as a broker at ICAP Securities.



Marco Yu, PhD, MRICS, heads up the renewables team and became partner in 2023. Prior to joining Albion in 2007, he qualified as a Chartered Surveyor with Bouygues and advised on large capital projects with EC Harris. He has a degree in economics from University of Cambridge and a PhD in construction economics from UCL.

ENVIRONMENTAL, SOCIAL AND GOVERNANCE ("ESG") REPORT

The Company's Manager, Albion Capital Group LLP ("Albion"), sees sustainable and responsible investment as an integral part of its investment mandate. In turn, the Board is kept appraised of ESG issues in both the portfolio and in how company affairs are conducted as part of regular Board oversight.

The United Nations Principles for Responsible Investment ("UN PRI") is the world's leading proponent of responsible investment, working to understand the investment implications of ESG factors and to support its international network of investor signatories in incorporating these factors into their investment and ownership decisions.

As a signatory of the UN PRI, Albion (and the Board) recognise that applying the following six principles better aligns investors with broader objectives of society:

Principle 1: to incorporate ESG issues into investment analysis and decision- making processes.	Principle 2: to be active owners and incorporate ESG issues into our ownership policies and practices.
Principle 3: to seek appropriate disclosure on ESG issues by the entities in which we invest.	Principle 4: to promote acceptance and implementation of the Principles within the investment industry.
Principle 5: to work together to enhance our effectiveness in implementing the Principles.	Principle 6: to report on our activities and progress towards implementing the Principles.

The Board and Albion have been conscious in making responsible investments throughout the life of the Company by providing finance for promising companies in important sectors such as technology, healthcare and renewable energy. Through this, Albion is directly involved in the oversight and governance of these investments, including ensuring standards of reporting and visibility on business practices, all of which are reported to the Board.

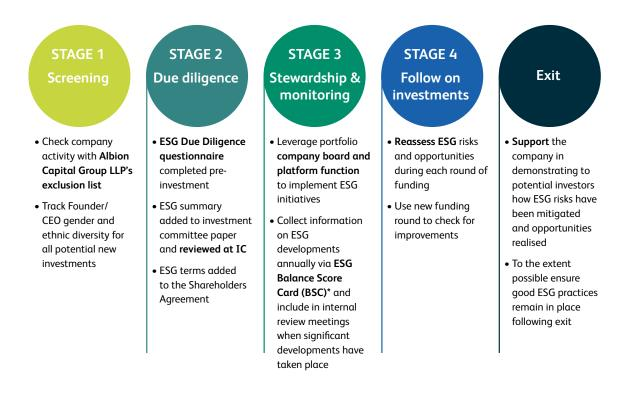
By its nature, not least in making qualifying investments which fulfil the criteria set by HMRC, the Company has focused on sustainable and longer term investment propositions, some of which will grow and serve important societal demands. One of the most important drivers of performance is the quality of the investment portfolio, which goes beyond the individual valuations and examines the prospects of each portfolio company and their sectors – all of which requires a long term view.

Given the nature of venture capital investment, Albion is more intimately involved in the affairs of portfolio companies than typical funds invested in listed securities. As such, Albion can influence good governance and behaviour in portfolio companies, many of which are relatively small without the support of a larger company's administration and advisory infrastructure.

The Company adheres to the principles of the AIC Code of Corporate Governance and is also aware of other governance and corporate conduct guidance which it meets as far as practical. This includes the constitution of a diversified and independent Board capable of providing constructive challenge.

ESG considerations are an integrated part of Albion's full investment process, designed to create value for investors and develop sustainable long term strategies for portfolio companies. This is reflected in the transparency of reporting, governance principles adopted by the Company and the portfolio companies, and increasingly in the positive environmental or socially impactful nature of investments made. Where relevant, climate-specific issues are also considered.

Albion integrates ESG across all aspects of the investment process:



* The ESG Balanced Scorecard ("ESG BSC") contains sustainability metrics used to determine a company's sustainability risks and opportunities, and track progress over time.

PRE-INVESTMENT STAGE

An exclusion list is used to rule out investments in unsustainable, socially detrimental areas. ESG due diligence is performed on each potential portfolio company to identify any sustainability risks, which are ranked from low to high and are reported to the relevant investment committee. If sustainability risks are identified, mitigations are assessed and, if necessary, mitigation plans are put in place. If this is not deemed sufficient, the committee would consider the appropriate level and structure of funding to balance the associated risks. If this is not possible, investment committee approval will not be provided, and the investment will not proceed.

Albion's investment deal documents include a sustainability clause that reinforces individual portfolio company's commitment to driving principles of ESG as it scales.

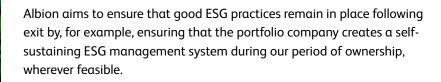
INVESTMENT STAGE



An ESG clause is integrated into the shareholders' agreement for all new investments, which outlines the portfolio company's commitment to combine economic success with ecological and social success.

All new and existing portfolio companies are asked to report against the ESG BSC annually. It contains a number of sustainability factors against which a portfolio company is assessed and scored in order to determine the potential sustainability risks and opportunities arising from the investment. ESG score is reviewed annually, and key priority improvement areas are identified for the next 12 months. It forms part of Albion's internal broader risk review meetings and any outstanding issues are addressed in collaboration with the portfolio companies' senior management.

EXIT STAGE



The Manager's ESG initiatives

ESG is incorporated into Albion's own internal operations as follows:

Environmental: Committed to ensuring that the environmental impacts of its business operations are positive and, as far as possible, any negative impact is mitigated.

Social: Aims to conduct its business in a socially responsible manner, to contribute to the communities in which it operates and to respect the needs of all employees and stakeholders.

Governance: Seeks to conduct business activities in an honest, ethical and socially responsible manner. These values underpin its business model and strategy.

Overview of Albion's ESG activity:

ENVIRONMENTAL

- Albion is transitioning to Net Zero
- Measuring carbon footprint and purchased carbon removal permits for 2022/2023 emissions
- Formation of Albion Net Zero team to formulate a road map for transitioning to net zero

SOCIAL

- Fair HQ score improvement (from 6.1 to 6.6 out of 10) in 2023
- Albion's Social Outreach
 Team has a mandate on local educational outreach

GOVERNANCE

- ESG principles integrated across the full investment cycle
- Completion of 2022 ESG BSC portfolio reporting
- UN PRI score 2023: 4/5 stars
- Regular ESG updates for all stakeholders

Signatories

As a signatory of UN Principles for Responsible Investment (UN PRI) Albion is committed to the six key principles to incorporate ESG into investment practice.

Albion is a member of VentureESG steering committee, a venture capital-based non-profit initiative to push the industry on ESG best practices. The current group consists of 300 venture funds and 90 limited partners globally who work to make ESG a standard part of the due diligence, portfolio stewardship and internal fund management.

Albion is a proud signatory of the Investing in Women Code, and commits to adopt internal practices that aim to improve female entrepreneurs' access to the tools, resources and finance required to scale their companies.









DIRECTORS' REPORT

The Directors submit their Annual Report and the audited Financial Statements of Kings Arms Yard VCT PLC (the "Company") for the year ended 31 December 2023. The Statement of corporate governance on pages 53 to 60 forms a part of the Directors' report.

BUSINESS REVIEW

Principal activity and status

The principal activity of the Company is that of a Venture Capital Trust. It has been approved by H.M. Revenue & Customs ("HMRC") as a Venture Capital Trust in accordance with Part 6 of the Income Tax Act 2007 and in the opinion of the Directors, the Company has conducted its affairs so as to enable it to continue to obtain such approval. In order to maintain its status under Venture Capital Trust legislation, a VCT must comply on a continuing basis with the provisions of Section 274 of the Income Tax Act 2007 and further details of this can be found on pages 46 and 47 of this Director's report.

The Company is not a close company for taxation purposes and its shares are premium listed on the official list of the London Stock Exchange.

Under current tax legislation, shares in the Company provide tax-free capital growth and income distribution, in addition to the income and capital gains tax relief some investors would have obtained when they invested in the Company's original share offers.

Capital structure

Details of the issued share capital, together with details of the movements in the Company's issued share capital during the year, are shown in note 14.

Ordinary shares represent 100% of the total share capital and voting rights. The Ordinary shares are designed for individuals who are seeking, over the long term, investment exposure to a diversified portfolio of unquoted investments. The investments are spread over a number of sectors, to produce a regular source of income, combined with the prospect of longer term growth. All Ordinary shares (except for treasury shares which have no rights to a dividend and no voting rights) rank *pari passu* for dividend and voting purposes. Each Ordinary share is currently entitled to one vote. The Directors are not aware of any restrictions on the transfer of shares or on voting rights.

Shareholders are entitled to receive dividends and are entitled to the return of capital on winding up or other return of capital based on the surpluses attributable to the shares.

Issue and buy-back of Ordinary shares

During the year, the Company issued 36,369,220 new Ordinary shares of which 32,448,642 Ordinary shares were issued under the Albion VCTs' Top Up Offers and 3,920,578 Ordinary shares were issued under the Company's Dividend Reinvestment Scheme (details of which can be found on www.albion.capital/funds/KAY under the Dividend Reinvestment Scheme section).

Your Board, in conjunction with the boards of four VCTs managed by Albion Capital Group LLP, published a Prospectus Top Up Offer of new Ordinary shares on 15 December 2023. The Offer launched to applications on 2 January 2024 and the Company announced it had reached its £10.5 million limit on 19 March 2024.


The Company operates a policy of buying back shares either for cancellation or for holding in treasury. Details regarding the current buy-back policy can be found in the Chairman's statement on page 12 and details of share buybacks during the year can be found in note 14.

Substantial interests and shareholder profile

As at 31 December 2023 and at the date of this Report, the Company was not aware of any beneficial interest exceeding 3% of voting rights (2022: none). There have been no disclosures in accordance with Disclosure Guidance and Transparency Rule 5 made to the Company during the year ended 31 December 2023 and up to the date of this Report.

Results and dividends

Detailed information on the results and dividends for the year ended 31 December 2023 can be found in the Strategic report on page 15.



Future developments of the business

Details on the future developments of the business can be found on page 13 of the Chairman's statement and on page 16 of the Strategic report.

Going concern

In accordance with the Guidance on Risk Management, Internal Control and Related Financial and Business Reporting issued by the Financial Reporting Council ("FRC") in 2014, and the subsequent updated Going concern, risk and viability guidance issued by the FRC in 2021, the Board has assessed the Company's operation as a going concern. The Company has sufficient cash and liquid resources, its portfolio of investments is well diversified in terms of sector, and the major cash outflows of the Company (namely investments, buy-backs and dividends) are within the Company's control. Cash flow forecasts are discussed quarterly at Board level with regards to going concern. The cash flow forecasts have been updated and stress tested, which included assessing the resilience of portfolio companies, incorporating the requirement for any future financial support, including proceeds from investment disposals only when there is a high probability of completion, and evaluating the impact of high inflation, both within the Company and within its portfolio. A budget has been prepared for the Company for the three year period to 31 December 2026. Accordingly, after making diligent enquiries,

the Directors have a reasonable expectation that the Company has adequate resources to continue in operational existence over a period of at least twelve months from the date of approval of the Financial Statements. For this reason, the Directors have adopted the going concern basis in preparing the accounts. The Directors do not consider there to be any material uncertainty over going concern.

The Board's assessment of liquidity risk and details of the Company's policies for managing its capital and financial risks are shown in note 16. The Company's business activities, together with details of its performance are shown in the Strategic report and this Directors' report.

Post balance sheet events

Details of events that have occurred since 31 December 2023 are shown in note 18.

Principal risks and uncertainties

A summary of the principal risks faced by the Company is set out on pages 23 to 25 of the Strategic report.

VCT regulation

The investment policy is designed to ensure that the Company continues to qualify and is approved as a VCT by HMRC. In order to maintain its status under Venture Capital Trust legislation, a VCT must comply on a continuing basis with the provisions of Section 274 of the Income Tax Act 2007 as follows:

- 1 The Company's income must be derived wholly or mainly from shares and securities;
- 2 At least 80% of the HMRC value of its investments must have been represented throughout the year by shares or securities that are classified as 'qualifying holdings';
- At least 70% by HMRC value of its total qualifying holdings must have been represented throughout the year by holdings of 'eligible shares'. Investments made before 6 April 2018 from funds raised before 6 April 2011 are excluded from this requirement;
- 4 At least 30% of funds raised in accounting periods beginning on or after 6 April 2018 must be invested in qualifying holdings by the anniversary of the end of the accounting period in which the funds were raised;
- 5 At the time of investment, or addition to an investment, the Company's holdings in any one company (other than another VCT) must not have exceeded 15% by HMRC value of its investments;
- 6 The Company must not have retained greater than 15% of its income earned in the year from shares and securities;
- 7 The Company's shares, throughout the year, must have been listed on a regulated market;
- 8 An investment in any company must not cause that company to receive more than £5 million in State aid risk finance in the 12 months up to the date of the investment, nor more than £12 million in total (the limits are £10 million and £20 million respectively for a 'knowledge intensive' company);
- ⁹ The Company must not invest in a company whose trade is more than seven years old (ten years for a 'knowledge intensive' company) unless the company previously received State aid risk finance in its first seven years, or the company is entering a new market and a turnover test is satisfied;
- 10 The Company's investment in another company must not be used to acquire another business, or shares in another company; and
- 11 The Company may only make qualifying investments or certain non-qualifying investments permitted by section 274 of the Income Tax Act 2007.

These tests drive a spread of investment risk through preventing holdings of more than 15% by HMRC value in any portfolio company. The tests have been carried out and independently reviewed for the year ended 31 December 2023. The Company has complied with all tests and continues to do so.

'Qualifying holdings' include shares or securities (including unsecured loans with a five year or greater maturity period) in companies which have a permanent establishment in the UK and operate a 'qualifying trade' wholly or mainly in the United Kingdom. The investment must bear a sufficient level of risk to meet a risk-to-capital condition. Eligible shares must comprise at least 10% by HMRC value of the total of the shares and securities that the Company holds in any one portfolio company. 'Qualifying trade' excludes, amongst other sectors, dealing in property or shares and securities, insurance, banking and agriculture. Details of the sectors in which the Company is invested can be found in the pie chart on page 14.

A 'knowledge intensive' company is one which is carrying out significant amounts of R&D from which the greater part of its business will be derived, or where those R&D activities are being carried out by staff with certain higher educational attainments.

Portfolio company gross assets must not exceed £15 million immediately prior to the investment and £16 million immediately thereafter.

As at 31 December 2023, the HMRC value of the Company's qualifying investments of its portfolio (which includes a 12 month disregard for disposals) was 98.97% (2022: 100.00%). The Board continues to monitor this and all the VCT qualification requirements very carefully in order to ensure that all requirements are met and that qualifying investments comfortably exceed the current minimum threshold of 80% required for the Company to continue to benefit from VCT tax status. The Board and Manager are confident that the qualifying requirements can be met during the course of the year ahead.

Environment

The management and administration of the Company is undertaken by the Manager. Albion Capital Group LLP recognises the importance of its environmental responsibilities, monitors its impact

Directors' report

on the environment, and designs and implements policies to reduce any damage that might be caused by its activities. Initiatives designed to minimise the Company's impact on the environment include recycling, favouring digital over printing and reducing energy consumption. Further details can be found in the Environmental, Social, and Governance ("ESG") report on pages 41 to 44.

Global greenhouse gas emissions

The Company qualifies as a low energy user with regards to greenhouse gas emissions, producing less than 40,000kWh of energy, and therefore is not required to report emissions from the operations of the Company, nor does it have responsibility for any other emissions producing sources under the Companies Act 2006 (Strategic report and Directors' reports) Regulations 2013, including those within our underlying investment portfolio. Therefore, the Company is outside of the scope of Streamlined Energy Carbon Reporting.

Anti-bribery

The Company has adopted a zero tolerance approach to bribery, and will not tolerate bribery under any circumstances in any transaction the Company is involved in.

The Manager reviews the anti-bribery policies and procedures of all portfolio companies.

Anti-facilitation of tax evasion

The Company has a zero tolerance approach with regards to the facilitation of criminal tax evasion and has a robust risk assessment procedure in place to ensure compliance. The Board reviews this policy and the prevention procedures in place for all associates on a regular basis.

Diversity

The Board's policy on the recruitment of new Directors is to attract a range of backgrounds, skills and experience and to ensure that appointments are made on the grounds of merit against clear and objective criteria and bear in mind gender and other diversity within the Board.

The Board is required to disclose their compliance in relation to the targets on board diversity set out under paragraph 9.8.6R (9) of the Listing Rules (and corresponding AIC guidance). These are as follows:

- (i) At least 40% of the individuals on the Board of Directors are women;
- (ii) At least one of the senior positions on the Board of Directors is held by a women; and
- (iii) At least one individual on the Board of Directors is from a minority ethnic background.

The Board of Directors self-reported their gender identity and ethnic background, which offered each of the categories noted in the table below, along with the additional option to indicate an 'other category', should they wish to do so.

As at 31 December 2023, the breakdown of the gender identity and ethnic background of the Board is as below.

The Board notes that they currently meet the above targets, whilst also maintaining the need for sustained future consideration of diversity in recruitment and succession planning.

More details on the Directors can be found in the Board of Directors section on pages 36 and 37.

	Number of Board members	Percentage of the Board	Senior Board Position
Gender Identity			
Men	2	50%	1
Women	2	50%	1
Not specified/prefer not to say	-	-	-
Ethnic Background			
White British or other White (including minority-white groups)	3	75%	2
Mixed/Multiple Ethnic Groups	-	-	-
Asian/Asian British	1	25%	-
Black/African/Caribbean/Black British	-	-	-
Other ethnic group, including Arab	-	-	-
Not specified/prefer not to say		-	-

Packaged Retail and Insurance-based Investment Products ("PRIIPs")

Investors should be aware that the PRIIPs Regulation requires the Manager, as PRIIP manufacturer, to prepare a Key Information Document ("KID") in respect of the Company. This KID must be made available by the Manager to retail investors prior to them making any investment decision and is available on the Company's webpage on the Manager's website. The Company is not responsible for the information required to be contained in the KID and investors should note that the procedures for calculating the risks, costs and potential returns are prescribed by the law. The figures in the KID may not reflect the expected returns for the Company and anticipated performance returns cannot be guaranteed.

Alternative Investment Fund Managers Directive ("AIFMD")

Under the Alternative Investment Fund Manager Regulations 2013 (as amended) the Company is a UK AIF and the Manager is a full scope UK AIFM. Ocorian Depositary (UK) Limited provides depositary services under the AIFMD.

Material changes to information required to be made available to investors of the Company

The AIFMD outlines the required information which has to be made available to investors prior to investing in an AIF and directs that material changes to this information be disclosed in the Annual Report of the AIF. There were no material changes in the year.

Assets of the Company subject to special arrangements arising from their illiquid nature

There are no assets of the Company which are subject to special arrangements arising from their illiquid nature.

Remuneration (unaudited)

The Manager has a remuneration policy which meets the requirements of the AIFMD Remuneration Code and associated Financial Conduct Authority guidance. The remuneration policy together with the remuneration disclosures for the AIFM's most recent reporting period are available on the Company's webpage on the Manager's website.

Employees

The Company is managed by Albion Capital Group LLP and has no employees.

Directors

The Directors who held office throughout the year, and their interests in the shares of the Company (together with those of their immediate family) are shown in the Directors' remuneration report on page 63.

Directors' indemnity

Each Director has entered into a Deed of Indemnity with the Company which indemnifies each Director, subject to the provisions of the Companies Act 2006 and the limitations set out in each Deed, against any liability arising out of any claim made against them in relation to the performance of their duties as a Director of the Company. A copy of each Deed of indemnity entered into by the Company with each Director is available at the registered office of the Company. The Company also has Directors' & Officers' Liability Insurance in place. Further details of this can be found in the Director's remuneration report on page 63.

Re-election and election of Directors

Directors' re-election is subject to the Articles of Association and the UK Corporate Governance Code. The AIC Code recommends that all Directors submit themselves for re-election annually, therefore in accordance with the AIC Code, Fiona Wollocombe and Swarupa Pathakji will offer themselves for re-election at the forthcoming AGM. Thomas Chambers will retire as a Director on 4 June 2024 and is not being put forward for re-election accordingly.

As Simon Thorpe has been appointed since the last AGM, he will be subject to election at the forthcoming AGM.

Advising ordinary retail investors

The Company currently conducts its affairs so that its shares can be recommended by financial intermediaries to ordinary retail investors in accordance with the FCA's rules in relation to non-mainstream investment products and intends to continue to do so for the foreseeable future. The FCA's restrictions which apply to non-mainstream investment products do not apply to the Company's shares because they are shares in a Venture Capital Trust which, for the purposes of the rules relating to non-mainstream investment products, are excluded securities and may be promoted to ordinary retail investors without restriction.

Investment and co-investment

The Company co-invests with other Albion Capital Group LLP managed VCTs. Allocation of investments is on the

Directors' report

basis of an allocation agreement which is based, inter alia, on the ratio of cash available for investment in each of the entities and the HMRC VCT qualifying tests.

Auditor

The Audit and Risk Committee annually reviews and evaluates the standard and quality of service provided by the Auditor, as well as value for money in the provision of these services. As announced on 30 October 2023, following a formal and rigorous audit tender process, the Company was pleased to announce the appointment of Johnston Carmichael LLP ("Johnston Carmichael") as the Company's Auditor with immediate effect. Johnston Carmichael have conducted the audit of these Annual Report and Financial Statements for the year ended 31 December 2023.

Annual General Meeting

The Company's Annual General Meeting ("AGM") will be held at noon on 4 June 2024 via the Lumi platform. Information on how to participate in the live webcast can be found on the Manager's website at www. albion.capital/vct-hub/agms-events.

The AGM will include a presentation from the Manager, the answering of questions received from shareholders and the formal business of the AGM, which includes voting on the resolutions proposed by the Board. The Chairman will elect at the Meeting that voting on the resolutions will take place by way of a poll. Registration details for the webcast will be emailed to shareholders and will be available at www.albion.capital/vct-hub/ agms-events prior to the Meeting.

The Board welcomes questions from shareholders at the AGM and shareholders will be able to ask questions using the Lumi platform during the AGM. Alternatively, shareholders can email their questions to KAYchair@albion.capital prior to the Meeting. Questions asked will be answered during the meeting so far as possible.

Shareholders will be able to vote during the Meeting using the Lumi platform. Shareholders are encouraged to complete and return proxy cards in advance of the AGM but those participating in the meeting will be able to cast their votes through the Lumi platform once the Chairman declares the poll open.

The results of the poll held at the Meeting will be announced through a Regulatory Information Service and will be published on the Company's webpage on the Manager's website at www.albion.capital/funds/KAY as soon as reasonably practicable following the Meeting.

Shareholders' views are important, and the Board encourages shareholders to vote on the resolutions.

You can cast your vote by using the proxy form enclosed with this Annual Report or electronically at www.investorcentre.co.uk/eproxy. The Board has carefully considered the business to be approved at the AGM and recommends shareholders to vote in favour of all the resolutions being proposed.

Full details of the business to be conducted at the AGM are given in the Notice of the Meeting on pages 92 to 95.

The ordinary business resolutions 1 to 7 includes receiving and adopting the Company's accounts, to approve the Directors' annual remuneration report, to re-elect Fiona Wollocombe and Swarupa Pathakji as Directors, to elect Simon Thorpe as a Director, and to appoint Johnston Carmichael as auditor for the next year end and to fix their remuneration.

Resolutions relating to the following items of special business will be proposed at the forthcoming AGM for which shareholder approval is required in order to comply either with the Companies Act or the Listing Rules of the Financial Conduct Authority.

Resolutions 8 to 10 replace authorities given to the Directors at the AGM in 2023. The authorities sought at the forthcoming AGM will expire 15 months from the date that the resolution is passed, or at the conclusion of the next AGM of the Company, whichever is earlier.

Authority to allot shares

Ordinary resolution number 8 proposes to renew the Directors' authority to allot additional shares of the Company up to an aggregate nominal amount of \pounds 1,309,180 which represents approximately 20% of the issued share capital of the Company.

Annual General Meeting (continued)

The Directors current intention is to allot shares under the Dividend Reinvestment Scheme and any Albion VCTs Share Offers. The Company held 87,982,092 treasury shares representing 14.5% of the total Ordinary share capital in issue as at 31 December 2023.

During the year, Ordinary shares were allotted under the terms of the Dividend Reinvestment Scheme and the Albion VCTs Share Offers as described in note 14.

Disapplication of pre-emption rights

Special resolution number 9 will request the authority for the Directors to allot equity securities for cash without first being required to offer such securities to existing members. This will include the sale on a non pre-emptive basis of any shares the Company holds in treasury for cash. The authority relates to a maximum aggregate of £1,309,180 of the nominal value of the share capital representing approximately 20% of the issued Ordinary share capital as at the date of this Report.

Purchase of own shares

Special resolution number 10 proposes to renew the existing power of the Company to purchase its own shares up to a maximum number of 98,123,029 shares representing 14.99% of the total number of shares currently in issue at or between the minimum and maximum prices specified in resolution number 10.

Disclosure of information to the Auditor

In the case of the persons who are Directors of the Company at the date of approval of this report:

- so far as each of the Directors are aware, there is no relevant audit information of which the Company's Auditor is unaware; and
- each of the Directors has taken all the steps that they ought to have taken as a Director to make themselves aware of any relevant audit information and to establish that the Company's Auditor is aware of that information.

This disclosure is given and should be interpreted in accordance with the provisions of Section 418 of the Companies Act 2006.

The Board believes that it is helpful for the Company to continue to have the flexibility to buy its own shares and this resolution seeks authority from shareholders to do so.

During the financial year under review, the Company purchased 8,601,589 Ordinary shares to be held in treasury, at an aggregate consideration of £1,751,000 representing 1.4% of called-up share capital. The Company also purchased 6,366,677 Ordinary shares for cancellation, at an aggregate consideration of £1,256,000 representing 1.1% of called-up share capital. Further information is shown in note 14.

Notice period for General Meetings

Special resolution number 11 proposes that a General Meeting, other than an Annual General Meeting, may be called on not less than 14 clear days' notice.

Recommendation

The Board believes that the passing of the resolutions above are in the best interests of the Company and its shareholders as a whole and accordingly, unanimously recommends that you vote in favour of these resolutions, as the Directors intend to do in respect of their own shareholdings.

By Order of the Board

Albion Capital Group LLP

Company Secretary 1 Benjamin Street London, EC1M 5QL 19 April 2024

STATEMENT OF DIRECTORS' RESPONSIBILITIES

The Directors are responsible for preparing the Annual Report and Financial Statements in accordance with applicable law and regulations.

Company law requires the Directors to prepare Financial Statements for each financial year. Under that law the Directors have elected to prepare the Company's Financial Statements in accordance with United Kingdom Generally Accepted Accounting Practice ("UK GAAP") (United Kingdom Accounting Standards and applicable law). Under company law the Directors must not approve the Financial Statements unless they are satisfied that they give a true and fair view of the state of affairs of the Company and of the profit or loss for the Company for that period.

In preparing these Financial Statements, the Directors are required to:

- select suitable accounting policies and then apply them consistently;
- make judgements and accounting estimates that are reasonable and prudent;
- state whether they have been prepared in accordance with UK GAAP subject to any material departures disclosed and explained in the Financial Statements;
- prepare the Financial Statements on the going concern basis unless it is inappropriate to presume that the Company will continue in business; and
- prepare a Directors' report, a Strategic report and Directors' remuneration report which comply with the requirements of the Companies Act 2006.

The Directors are responsible for keeping adequate accounting records that are sufficient to show and explain the Company's transactions and disclose with reasonable accuracy at any time the financial position of the Company and enable them to ensure that the Financial Statements comply with the Companies Act 2006. They are also responsible for safeguarding the assets of the Company and hence for taking reasonable steps for the prevention and detection of fraud and other irregularities.

The Directors are responsible for ensuring that the Annual Report and Financial Statements, taken as a whole, are fair, balanced and understandable and provides the information necessary for shareholders to assess the Company's position, performance, business model and strategy.

Website publication

The Directors are responsible for ensuring the Annual Report and Financial Statements are made available on a website. Financial Statements are published on the Company's webpage on the Manager's website (www. albion.capital/funds/KAY) in accordance with legislation in the United Kingdom governing the preparation and dissemination of Financial Statements, which may vary from legislation in other jurisdictions. The maintenance and integrity of the Manager's website is, so far as it relates to the Company, the responsibility of the Manager.

The work carried out by the Auditor does not involve consideration of the maintenance and integrity of this website and, accordingly, the Auditor accepts no responsibility for any changes that have occurred to the Financial Statements since they were initially presented on the website.

Directors' responsibilities pursuant to Disclosure Guidance and Transparency Rule 4 of the UK Listing Authority

The Directors confirm to the best of their knowledge:

- The Financial Statements have been prepared in accordance with UK GAAP and give a true and fair view of the assets, liabilities, financial position and profit or loss of the Company.
- The Annual Report includes a fair review of the development and performance of the business and the financial position of the Company, together with a description of the principal risks and uncertainties that it faces.
- The Annual Report and Financial Statements taken as a whole is fair, balanced and understandable and provide the information necessary for shareholders to assess the Company's position and performance, business model and strategy.

For and on behalf of the Board

Fiona Wollocombe Chairman 19 April 2024

STATEMENT OF CORPORATE GOVERNANCE

Background

The Financial Conduct Authority requires all listed companies on a regulated market to disclose how they have applied the principles and complied with the provisions of the UK Corporate Governance Code ("the Code") issued by the Financial Reporting Council ("FRC") in 2018.

The Board of Kings Arms Yard VCT PLC has considered the Principles and Provisions of the AIC Code of Corporate Governance ("AIC Code"). The AIC Code addresses the Principles and Provisions set out in the Code, as well as setting out additional Provisions on issues that are of specific relevance to Kings Arms Yard VCT PLC and other investment companies. Closed-ended investment companies have particular factors which have an impact on their governance arrangements, principally from four features: outsourcing their day-to-day activities to external service providers and being governed by boards of nonexecutive directors; the importance of the Manager in the outsourcing compared to a typical supplier; having no executive directors or employees and consequently no executive remuneration packages; and no customers in the traditional sense, only shareholders.

The Board considers that reporting against the Principles and Provisions of the AIC Code, which has been endorsed by the FRC, provides more relevant information to shareholders. The Company has complied with the Principles and Provisions of the AIC Code.

The AIC Code is available on the AIC website (www. theaic.co.uk). It includes an explanation of how the AIC Code adapts the Principles and Provisions set out in the Code to make them relevant for investment companies.

Board of Directors

The Board consists solely of non-executive Directors. Fiona Wollocombe is the Chairman and Thomas Chambers is the Senior Independent Director and the chairman of the Audit and Risk Committee. All Directors are non-executive and day-to-day management responsibilities are sub-contracted to the Manager. On 1 September 2023, Simon Thorpe was appointed as a Director of the Company. The Board will continue to act independently of the Manager and the Directors consider that the size of the Board is adequate to meet the Company's current needs.

The Board does not have a policy of limiting the tenure of any Director as the Board does not consider that a Director's length of service reduces their ability to act independently of the Manager. As such, Thomas Chambers has been a Director of the Company for more than nine years and is still considered to be an independent Director, though he will retire at the forthcoming AGM on 4 June 2024.

The AIC Code requires that all Directors submit themselves for re-election annually, therefore in accordance with the AIC Code, Fiona Wollocombe and Swarupa Pathakji will offer themselves for re-election at the forthcoming AGM. Thomas Chambers will retire as a Director on 4 June 2024 and is not being put forward for re-election accordingly.

As Simon Thorpe has been appointed since the last AGM, he will be subject to election at the forthcoming AGM.

The Directors have a range of business and financial skills, including serving on the boards of other investment companies, which are relevant to the Company; these are described in the Board of Directors section of this Report, on pages 36 and 37. All of the Directors have demonstrated that they have sufficient time, skill and experience to acquit their Board responsibilities and to work together effectively. Directors are provided with key information on the Company's activities, including regulatory and statutory requirements, and internal controls, by the Manager. The Board has access to secretarial advice and compliance services by the Manager, who is responsible for ensuring that Board procedures are followed and applicable procedures complied with. All Directors are able to take independent professional advice in furtherance of their duties if necessary. The Company has in place Directors' & Officers' Liability Insurance.

The Directors have considered diversity in relation to the composition of the Board and have concluded that its membership is diverse in relation to gender, experience and balance of skills. Further details on diversity can be found on page 48. Details on the recruitment of new Directors can be found in the Nomination Committee section on page 58.

The Board met four times during the year as part of its regular programme of Board meetings. The table below sets out the Directors' attendance at Board and Committee meetings during the year ended 31 December 2023, with the number of meetings each Director was eligible to attend in brackets.

A sub-committee of the Board comprising at least two Directors met during the year to allot shares issued under the Dividend Reinvestment Scheme and the Albion VCTs' Top Up Offers and also met during the year to approve the terms and contents of the Offers document under the Albion VCTs' Prospectus Top Up Offers. There is regular contact between individual members of the Board. Representatives of the Manager attend Board meetings and participate in Board discussions, other than on matters where there might be a perceived conflict of interest between the Manager and the Company.

The Chairman ensures that all Directors receive, in a timely manner, all relevant management, regulatory and financial information. The Board receives and considers reports regularly from the Manager and other key advisers, and ad hoc reports and information are supplied to the Board as required. The Board has a formal schedule of matters reserved for it and the agreement between the Company and its Manager sets out the matters over which the Manager has authority and limits beyond which Board approval must be sought.

The Manager has authority over the management of the investment portfolio, the organisation of custodial services, accounting, secretarial and administrative services, all of which are subject to Board oversight. The main issues reserved for the Board include:

- the appointment, evaluation, remuneration and removal of the Manager;
- the consideration and approval of future developments or changes to the investment policy, including risk and asset allocation;
- consideration of corporate strategy and corporate events that arise;
- application of the principles of the AIC Code, corporate governance and internal control;
- review of sub-committee recommendations, including the recommendation to shareholders for the appointment and remuneration of the Auditor;
- approving the Annual Report and Financial Statements, the Half-yearly Financial Report, the Interim Management Statements (which the Company will continue to publish), net asset value updates (where required), and the associated announcements;
- approval of the dividend policy and payments of appropriate dividends to shareholders;
- the performance of the Company, including monitoring of the discount of share price to the net asset value;
- share buy-back and treasury share policies;
- participation in dividend re-investment schemes and Top Up Offers; and
- monitoring shareholder profile and considering shareholder communications.

Given the size, nature and complexity of the Company, the Board considers it unnecessary to establish a Management Engagement Committee.

It is the responsibility of the Board to present an Annual Report and Financial Statements that is fair, balanced and understandable, which provides the information necessary for shareholders to assess the position, performance, strategy and business model of the Company.

	Board	Audit and Risk Committee	Nomination Committee	Remuneration Committee
F Wollocombe	4 (4)	2 (2)	1 (1)	1 (1)
T W Chambers	4 (4)	2 (2)	1 (1)	1 (1)
S Pathakji	4 (4)	2 (2)	1 (1)	1 (1)
S Thorpe (appointed 1 September 2023)	1 (2)	1 (1)	0 (0)	0 (0)

Committees' and Directors' performance evaluation

Performance of the Board and the Directors is assessed on the following:

- attendance at Board and Committee meetings;
- the contribution made by individual Directors at, and outside of, Board and Committee meetings; and
- completion of a detailed internal assessment process and annual performance evaluation conducted by the Chairman. The Senior Independent Director reviews the Chairman's annual performance evaluation.

The evaluation process has consistently identified that the Board works well together and has the right balance of skills, experience, independence and knowledge for the effective governance of the Company. Diversity within the Board is achieved through the appointment of Directors with different sector experiences, skills and gender.

Directors are offered training, both at the time of joining the Board and on other occasions where required. The Directors attend external courses and industry events which provide further experience to help them fulfil their responsibilities. The Board also undertakes a proper and thorough evaluation of its committees on an annual basis.

In light of the performance of the individual Directors and the structured performance evaluation, Fiona Wollocombe, Thomas Chambers, Swarupa Pathakji and Simon Thorpe are considered to be effective Directors who demonstrate strong commitment to the role. The Board believes it to be in the best interest of the Company to re-appoint/appoint these Directors at the forthcoming AGM (except for Thomas Chambers who is retiring) and has nominated Fiona Wollocombe, Swarupa Pathakji and Simon Thorpe for re-election/ election. For more details on the specific backgrounds, skills and experience of each Director, please see the Board of Directors section on pages 36 and 37.

Remuneration Committee

The Remuneration Committee consists of all Directors and Swarupa Pathakji is Chairman of the Committee. The Committee meets annually to review both Directors' responsibilities and salaries against the market. The Committee held one formal meeting during the year.

All Directors sit on the Remuneration Committee as their balance of skills and knowledge are relevant to the Committee's responsibilities. The terms of reference for the Remuneration Committee can be found on the Company's webpage on the Manager's website at www.albion.capital/funds/KAY under the Corporate Governance section.

Audit and Risk Committee

The Audit and Risk Committee consists of all Directors, with Thomas Chambers as Chairman. Simon Thorpe will become Chairman of the Audit and Risk Committee following Thomas Chambers' retirement from the Board at the forthcoming AGM on 4 June 2024. In accordance with the AIC Code, all members of the Audit and Risk Committee have recent and relevant financial experience, as well as experience relevant to the sector. Given the size of the Board and the complexity of the business, Fiona Wollocombe is both Chairman of the Board and a member of the Audit and Risk Committee as her background, skills and experience are relevant for the Committee's responsibilities. The Committee met twice during the year ended 31 December 2023.

The Independent Auditor, Johnston Carmichael LLP, attended the Audit and Risk Committee meeting at which the Annual Report and Financial Statements for the year ended 31 December 2023 were discussed. Johnston Carmichael also met with the Audit and Risk Committee prior to the meeting without the presence of the Manager.

Written terms of reference have been constituted for the Audit and Risk Committee and can be found on the Company's webpage on the Manager's website at www.albion.capital/funds/KAY under the Corporate Governance section.



During and following the year under review, the Audit and Risk Committee discharged its responsibilities including:

- formally reviewing the final Annual Report and Financial Statements and the Half-yearly Financial Report, with particular focus on the main areas requiring judgement and on critical accounting policies;
- reviewing the effectiveness of the internal controls system and examination of the Internal Controls Report produced by the Manager;
- meeting with the external Auditor and reviewing their findings;
- reviewing the performance of the Manager and making recommendations regarding their reappointment to the Board;
- highlighting specific issues relating to the Financial Statements including the reasonableness of valuations produced by the Manager, compliance with accounting standards and UK law, corporate governance and listing and disclosure rules as well as going concern and viability statements. These issues were addressed through detailed review, discussion and challenge by the Board of the matters, as well as by reference to underlying technical information to back up the discussions. Taking into account risk factors that impact on the Company both as reflected in the annual accounts and in a detailed risk matrix, both of which are reviewed periodically in detail, including in the context of emerging risks;

- advising the Board on whether the Annual Report and Financial Statements, taken as a whole, is fair, balanced and understandable and provides the information necessary for shareholders to assess the Company's position, performance, business model and strategy; and
- reporting to the Board on how it has discharged its responsibilities.

The Committee also examines going concern and viability statements, using financial projections provided by the Manager on the Company and by examining the liquidity in the Company's portfolio, including cash and realisable investments, the committed costs of the Company and where liquidity might be found if required. The Audit and Risk Committee also receives regular reports on compliance with VCT status, which is subject to various internal controls and external review when investment commitments are made.

In accordance with the UK Corporate Governance Code and latest FRC guidance, Kings Arms Yard VCT PLC is required to conduct a selection process for the appointment of the external auditor at least every 10 years. The last external audit tender process was completed in 2014 and thus a mandatory tender process was required this year. On 26 June 2023, the Audit and Risk Committee commenced a formal audit tender process, and several firms were invited to tender. Following the completion of the audit tender process, the Audit and Risk Committee recommended that Johnston Carmichael be appointed as the Company's new Auditor. Accordingly, resolution 6 in the Notice of the Annual General Meeting proposes the appointment of Johnston Carmichael as the Company's Auditor.

Financial Statements

The Audit and Risk Committee has initial responsibility for reviewing the Financial Statements and reporting on any significant issues that arise in relation to the audit of the Financial Statements as outlined below. Such issues were communicated with the external Auditor with the approval of the audit strategy and at the completion of the audit of the Financial Statements. No conflicts arose between the Audit and Risk Committee and the external Auditor in respect of their work during the year.

The key accounting and reporting issues considered by the Committee were:

The valuation of the Company's investments

Valuations of investments are prepared by the Manager. The Audit and Risk Committee reviewed the estimates and judgements made in relation to these investments and were satisfied that they were appropriate. The Audit and Risk Committee also discussed the controls in place over the valuation of investments. The Audit and Risk Committee recommended investment valuations to the Board for approval.

Revenue recognition

The revenue generated from loan stock interest and dividend income has been considered by the Audit and Risk Committee as part of its review of the Annual Report as well as a quarterly review of the management accounts prepared by the Manager. The Audit and Risk Committee has considered the controls in place over revenue recognition to ensure that amounts received are in line with expectation and budget.

Following detailed reviews of the Annual Report and Financial Statements and consideration of the key areas of risk identified, the Directors have concluded that, as a whole, the Annual Report and Financial Statements are fair, balanced and understandable and that they provide the information necessary for shareholders to assess the Company's position, performance, business model and strategy.

Relationship with the external Auditor

The Audit and Risk Committee reviews the performance and continued suitability of the Company's external Auditor on an annual basis. They assess the external Auditor's independence, qualification, extent of relevant experience, effectiveness of audit procedures as well as the robustness of their quality assurance procedures. In advance of each audit, the Committee obtains confirmation from the external Auditor that they are independent and of the level of non-audit fees earned by them and their affiliates. No non-audit services were provided during the financial year ended 31 December 2023.

As part of its work, the Audit and Risk Committee has undertaken a formal evaluation of the external Auditor against the following criteria:

- Qualification
- Expertise
- Resources
- Effectiveness
- Independence
- Leadership

In order to form a view of the effectiveness of the external audit process, the Audit and Risk Committee took into account information from the Manager regarding the audit process, the formal documentation issued to the Audit and Risk Committee and the Board by the external Auditor regarding the external audit for the year ended 31 December 2023, and assessments made by individual Directors, using their experiences as elsewhere required.

The Audit and Risk Committee also has an annual meeting with the external Auditor, without the Manager present, at which pertinent questions are asked to help the Audit and Risk Committee determine if the Auditor's skills and approach to the annual audit and issues that arise during the course of the audit match all the relevant and appropriate criteria for the audit to have been an effective and objective review of the Company's year end reporting.

The core legislation mandates that the maximum period for which a firm can be appointed auditor of a public interest entity is 10 years. Member states can choose to make this period shorter, or they can choose to allow extensions: to 20 years if a competitive tender is held at the 10 year point, or to 24 years in the case of a joint audit appointment. Transition arrangements vary depending on the length of time auditors have been incumbent. This is first year that Johnston Carmichael has acted as Auditor for the year ended 31 December 2023 and therefore the last year Johnston Carmichael can act as auditor before a mandatory tender process is required is 31 December 2032. This year is the first year that Richard Sutherland has acted as audit engagement partner. The Company can confirm that there are no contractual obligations that restrict the Company's choice of external auditor. The Audit and Risk Committee annually reviews and evaluates the standard and quality of service provided by the Auditor, as well as value for money in the provision of these services.

The Audit and Risk Committee has concluded that Johnston Carmichael is independent of the Company and recommended that a resolution for the appointment of Johnston Carmichael as the Company's Auditor should be put to the forthcoming AGM.

Nomination Committee

The Nomination Committee consists of all Directors and Swarupa Pathakji is the Chairman. All Directors sit on the Nomination Committee as their balance of skills and knowledge are relevant to the Committee's responsibilities. The terms of reference of the Nomination Committee are to evaluate the balance of skills, experience and time commitment of the current Board members and make recommendations to the Board as and when a particular appointment arises.

The Board's policy on the recruitment of new Directors is to attract a range of backgrounds, skills and experience and to ensure that appointments are made on the grounds of merit against clear and objective criteria and bear in mind gender and other diversity within the Board. The Board is also mindful of the importance of creating good working relationships within the Board and with external agents. The Nomination Committee reviews succession planning regularly which includes considering tenure of existing Board members, including the Chairman, and any potential skills gaps that might need to be addressed when board membership changes.


The Nomination Committee held one formal meeting during the year. As part of the process to appoint a new Director in the year, the Board engaged with the interviewing and selection procedure, and welcomes Simon Thorpe as a member of the Board.

Terms of reference for the Nomination Committee can be found on the Company's webpage on the Manager's website at www.albion.capital/funds/KAY under the Corporate Governance section. The terms and conditions of Directors' appointment are available for inspection at the AGM.

Internal control

In accordance with the AIC Code, the Board has an established process for identifying, evaluating and managing the significant risks faced by the Company. This process has been in place throughout the year and continues to be subject to regular review by the Board in accordance with the FRC guidance "Risk Management, Internal Control and Related Financial and Business Reporting". The Board is responsible for the Company's system of internal control and for reviewing its effectiveness. However, acknowledging that such a system is designed to manage, rather than eliminate, the risks of failure to achieve the Company's business objectives, such controls can only provide reasonable and not absolute assurance against material misstatement or loss.

The Board, assisted by the Audit and Risk Committee, monitors all controls, including financial, operational and compliance controls, and risk management. The Audit and Risk Committee receives each year from the Manager a formal report, which details the steps





taken to monitor the areas of risk, including those that are not directly the responsibility of the Manager, and which reports the details of any known internal control failures. Steps are, and continue to be, taken to embed the system of internal control and risk management into the operations and culture of the Company and its key suppliers, and to deal with areas of improvement which come to the Manager's and the Audit and Risk Committee's attention.

The Board, through the Audit and Risk Committee, has performed a specific assessment for the purpose of this Annual Report and Financial Statements. This assessment considers all significant aspects of internal control arising during the year. The Audit and Risk Committee assists the Board in discharging its review responsibilities.

The main features of the internal control and risk management system with respect to financial reporting, implemented throughout the year are:

- segregation of duties between the preparation of valuations and recording into accounting records;
- independent third party valuations of the majority of asset-based investments within the portfolio are undertaken annually;
- reviews of valuations are carried out by the Valuations Committee and reviews of financial reports are carried out by the Operations Partner of the Manager, Albion Capital Group LLP;
- bank reconciliations are carried out monthly by the Manager;
- all published financial reports are reviewed by the Manager's Compliance department;
- the Board reviews financial information; and
- a separate Audit and Risk Committee of the Company reviews financial information (including valuations) to be published.

As the Board has delegated the investment management and administration to Albion Capital Group LLP, the Board feels that it is not necessary to have its own internal audit function. Instead, it has access to Azets, which, as internal auditor for Albion Capital Group LLP since 2021, undertakes periodic examination of the business processes and controls environment at Albion Capital Group LLP, and ensures that any recommendations to implement improvements in controls are carried out. During the year, the Audit and Risk Committee and the Board reviewed internal audit reports prepared by Azets.

In addition to this, Ocorian Depositary (UK) Limited, the Company's external Depositary, provides cash monitoring, asset verification, and oversight services to the Company and reports to the Board on a quarterly basis.

The Board and the Audit and Risk Committee will continue to monitor its system of internal control in order to provide assurance that it operates as intended.

Conflicts of interest

Directors review the disclosure of conflicts of interest quarterly, with changes reviewed and noted at the beginning of each Board meeting. A Director who has conflicts of interest refers to an independent Director to authorise and acknowledge those conflicts. Procedures to disclose and authorise conflicts of interest have been adhered to throughout the year.

Capital structure and Articles of Association

Details regarding the Company's capital structure, substantial interests and Directors' powers to buy and issue shares are detailed in full in the Directors' report on page 45. The Company is not party to any significant agreements that may take effect, alter or terminate upon a change of control of the Company following a takeover bid.

Any amendments to the Company's Articles of Association are by way of a special resolution subject to ratification by shareholders.

Relationships with shareholders and other stakeholders

The Company's AGM is on 4 June 2024. The AGM typically includes a presentation from the Manager on the portfolio and on the Company, as well as answering questions that shareholders may have. The AGM will be held virtually.

Shareholders are also encouraged to attend the annual Shareholders' Seminar. Last year's event was held on 15 November 2023, at the Royal College of Surgeons. The seminar included some of the portfolio companies sharing insights into their businesses and presentations from Albion executives on some of the key factors affecting the investment outlook, as well as a review of the past year and the plans for the year ahead. Representatives of the Board attended the seminar. The Board considers this an important interactive event, and expects to continue to run this in 2024.

Shareholders and financial advisers are able to obtain information on holdings and performance using the contact details provided on page 4.

The Company's share buy-back programme operates in the market through brokers. In order to sell shares, as they are quoted on the London Stock Exchange, investors should approach their broker to undertake the sale. Banks may be able to assist shareholders with a referral to a broker within their banking group. More information on share buy-backs can be found in the Chairman's statement on page 12.

Statement of compliance

The Directors consider that the Company has complied throughout the year ended 31 December 2023 with all the relevant provisions set out in the AIC Code issued in 2019. By reporting against the AIC Code, the Board are meeting their obligations in relation to the 2018 UK Corporate Governance Code (and associated disclosure requirements under paragraph 9.8.6 of the Listing Rules). The Directors also consider that they are complying with their statutory responsibilities and other regulatory provisions which have a bearing on the Company.

For and on behalf of the Board

Fiona Wollocombe Chairman

19 April 2024

DIRECTORS' REMUNERATION REPORT

Introduction

This report is submitted in accordance with Section 420 of the Companies Act 2006 and describes how the Board has applied the principles relating to the Directors' remuneration.

An ordinary resolution will be proposed at the AGM of the Company to be held on 4 June 2024 for the approval of the Annual Remuneration Report as set out below.

The current remuneration policy was approved by shareholders (94.6% of shareholders voted for the resolution, 5.4% against the resolution and of the total votes cast, 601,831, being 0.1% of total voting rights, were withheld) at the AGM held on 7 June 2023, and it will remain in place for a three year period. It will next be put to shareholders at the 2026 AGM.

The Company's independent Auditor, Johnston Carmichael LLP, is required to give its opinion on certain information included in this report as indicated below. The Auditor's opinion is included in the Independent Auditor's Report.

Annual statement from the Chairman of the Remuneration Committee

The Remuneration Committee comprises all Directors with Swarupa Pathakji as Chairman.

The Remuneration Committee met after the year end to review Directors' responsibilities and fees against the market and concluded that the current level of remuneration, which are £31,000 for the Chairman, £29,000 for the chairman of the Audit and Risk Committee and £26,000 for all other non-executive Directors, which was last increased in January 2023, remained appropriate and so proposed no increase for the forthcoming year. This is in line with the expectation made in the prior year that, having rebased the remuneration to be in line with the market, it will now be reviewed every three years thereafter, at the same time as considering and approving the Company's remuneration policy, which will next be in 2026.

Directors' remuneration policy

The Company's policy is that fees payable to nonexecutive Directors should reflect their expertise, responsibilities and time spent on Company matters and should be sufficient to enable candidates of high calibre to be recruited. In determining the level of nonexecutive Directors' remuneration, market equivalents are considered in comparison to the overall activities and size of the Company. There is no performance related pay criteria applicable to non-executive Directors.

The current maximum aggregate level of non-executive Directors' remuneration is £125,000 per annum which is fixed by the Company's Articles of Association.

The AIC Code requires that all Directors submit themselves for re-election annually, therefore in accordance with the AIC Code, Fiona Wollocombe and Swarupa Pathakji will offer themselves for re-election at the forthcoming AGM. Thomas Chambers will retire as a Director on 4 June 2024 and is not being put forward for re-election accordingly.

As Simon Thorpe has been appointed since the last AGM, he will be subject to election at the forthcoming AGM.

None of the Directors have a service contract with the Company, and as such there is no policy on termination payments. There is no notice period and no payments for loss of office were made during the year. On being appointed to the Board, Directors receive a letter from the Company setting out the terms of their appointment and their specific duties and responsibilities, which are kept at the Manager's registered address. The Company is managed by Albion Capital Group LLP and has no employees. The Board consists solely of non-executive Directors, who are considered key management personnel.

Shareholders' views in respect of Directors' remuneration are regarded highly and the Board encourages shareholders to participate in its AGM in order to communicate their thoughts, which it takes into account where appropriate when formulating its policy. At the last AGM, 94.2% of shareholders voted for the resolution approving the Directors' remuneration report, 5.8% against the resolution and of the total votes cast, 555,701 (being 0.1% of total voting rights) were withheld, which showed significant shareholder support.

Annual report on remuneration

The remuneration of individual Directors' is determined by the Remuneration Committee within the framework set by the Board. The Committee meets at least once a year and met once during the year under review with full attendance from all of its members at the time of the meeting.

The Committee is responsible for reviewing the remuneration of the Directors and the Company's remuneration policy to ensure that it reflects the duties, responsibilities and value of time spent by the Directors on the business of the Company and makes recommendations to the Board accordingly.

Directors' remuneration

The total figure for Directors' remuneration and table of Directors' interests below have been audited.

The tables below show analysis of the remuneration, excluding National Insurance, of individual Directors who served during the last four years.

The base remuneration of each of the Directors' positions increased during the year, effective from 1 January 2023. The Committee agreed to raise the fee for the Chairman to £31,000 from £27,500, the Chairman of the Audit and Risk Committee to £29,000 from £25,500 and all other Directors to £26,000 from £23,500.

The changes from the prior year are due to: the aforementioned increases in the base remuneration for Fiona Wollocombe, Thomas Chambers and Swarupa Pathakji effective from 1 January 2023; John Chiplin retiring on 31 December 2022; and Martin Fiennes retiring on 9 June 2022.

Total Directors' remuneration (audited)

	31 December 2023	31 December 2022
	£'000	£'000
F Wollocombe	31.0	27.5
T W Chambers	29.0	25.5
S Pathakji	26.0	23.5
S Thorpe (appointed 1 September 2023)	8.5	-
J Chiplin (retired 31 December 2022)	-	23.5
M G Fiennes (retired 9 June 2022)	-	10.3
Total	94.5	110.3

Annual percentage change in Directors' remuneration (audited)

	Percentage change 2022 to 2023	Percentage change 2021 to 2022	Percentage change 2020 to 2021	Percentage change 2019 to 2020
	%	%	%	%
F Wollocombe	12.7	19.0	5.0	49.7
T W Chambers	13.7	10.9	-	-
S Pathakji	10.6	535.1	n/a	n/a
S Thorpe (appointed 1 September 2023)	n/a	n/a	n/a	n/a
J Chiplin (retired 31 December 2022)	n/a	535.1	n/a	n/a
M G Fiennes (retired 9 June 2022)	n/a	(53.2)	-	-
R A Field (retired 10 June 2021)	n/a	n/a	(56.3)	-
Total overall change	(14.3)	28.3	(5.5)	8.0

The Directors' remuneration for the year ending 31 December 2024 is expected to be approximately £112,000.

In addition to Directors' remuneration, the Company pays an annual premium in respect of Directors' & Officers' Liability Insurance of £28,000 (2022: £26,000).

The Company does not confer any share options, long term incentives or retirement benefits to any Director, nor does it make a contribution to any pension scheme on behalf of the Directors.

Directors' remuneration is paid to the Director personally through the Manager's payroll and subsequently recharged to the Company.

Directors' interests

The Directors who held office throughout the year and their interests in the issued Ordinary shares of the Company (together with those of their immediate family) are shown below: After the year end, Fiona Wollocombe, Thomas Chambers, Swarupa Pathakji and Simon Thorpe subscribed for new shares under the Albion VCTs Prospectus Top Up Offers 2023/24. Fiona Wollocombe was issued 23,452 shares, Thomas Chambers was issued 23,452 shares, Swarupa Pathakji was issued 23,452 shares and Simon Thorpe was issued 93,327 shares, all as part of the 22 March 2024 allotment.

There are no guidelines or requirements in respect of Directors' share holdings.


The following items have not been audited.

Albion Capital Group LLP, its partners and staff hold 3,498,456 Ordinary shares in the Company as at 31 December 2023.

All of the Directors' share interests shown above (together with those of their immediate family) were held beneficially and no right to subscribe for shares in the Company was granted to, or exercised by, any Director during the year.

Directors' interests (audited)

	Shares held at 31 December 2023	Shares held at 31 December 2022
F Wollocombe	296,074	296,074
T W Chambers	746,145	710,199
S Pathakji	27,522	27,522
Simon Thorpe (appointed 1 September 2023)	-	n/a
Total	1,069,741	1,033,795

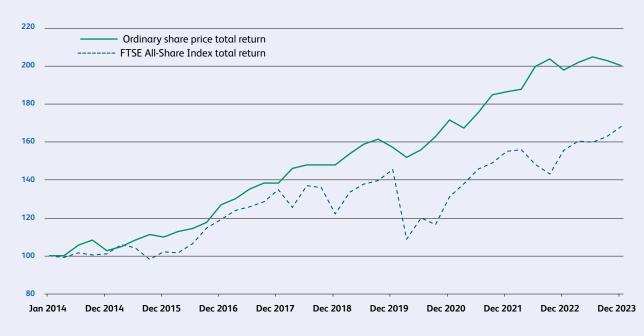


Performance

The graph that follows shows the Company's Ordinary share price total return against the FTSE All-Share Index total return, in both instances with dividends reinvested, since 1 January 2014. The Directors consider the FTSE All-Share Index to be the most appropriate benchmark for the Company as it contains a large range of sectors within the UK economy similar to a generalist VCT. Investors should, however, be reminded that shares in VCTs generally trade at a discount to the actual net asset value of the Company.

There are no options, issued or exercisable, in the Company which would distort the graphical representation.

Share price total return relative to FTSE All-Share Index total return (in both cases with dividends reinvested)



Methodology: The share price return to the shareholder, including original amount invested (rebased to 100), assuming that dividends were reinvested at the share price of the Company at the time the shares were quoted ex-dividend. Transaction costs are not taken into account.

Directors' pay compared to distribution to shareholders

	2023 £'000	2022 £'000	Percentage change from 2022 to 2023
Total dividend distribution to shareholders	5,502	10,846	(49%)
Share buybacks	3,007	2,254	33%
Total Directors' fees (excluding NIC)	95	110	(14%)

For and on behalf of the Board

Fiona Wollocombe Chairman 19 April 2024

INDEPENDENT AUDITOR'S REPORT TO THE MEMBERS OF KINGS ARMS YARD VCT PLC

Opinion

We have audited the Financial Statements of Kings Arms Yard VCT PLC ("the Company"), for the year ended 31 December 2023, which comprise the Income statement, the Balance sheet, the Statement of changes in equity, the Statement of cash flows, and the notes to the Financial Statements, including significant accounting policies.

The financial reporting framework that has been applied in their preparation is applicable law and United Kingdom Accounting Standards, including Financial Reporting Standard 102 *The Financial Reporting Standard applicable in the UK and Republic of Ireland* (United Kingdom Generally Accepted Accounting Practice).

In our opinion the Financial Statements:

- give a true and fair view of the state of the Company's affairs as at 31 December 2023 and of its profit for the year then ended;
- have been properly prepared in accordance with United Kingdom Generally Accepted Accounting Practice; and
- have been prepared in accordance with the requirements of the Companies Act 2006.

Basis for opinion

We conducted our audit in accordance with International Standards on Auditing (UK) (ISAs (UK)) and applicable law. Our responsibilities under those standards are further described in the Auditor's responsibilities for the audit of the Financial Statements section of our report.

We are independent of the Company in accordance with the ethical requirements that are relevant to our audit of the Financial Statements in the UK, including the FRC's Ethical Standard, as applied to listed public interest entities, and we have fulfilled our other ethical responsibilities in accordance with these requirements.

We believe that the audit evidence we have obtained is sufficient and appropriate to provide a basis for our opinion.

Our approach to the audit

We planned our audit by first obtaining an understanding of the Company and its environment, including its key activities delegated by the Board to relevant approved third-party service providers and the controls over provision of those services.

We conducted our audit using information maintained and provided by Albion Capital Group LLP (the "Investment Manager", the "Company Secretary" and "Administrator"), Ocorian Depositary (UK) Limited (the "Depositary") and Computershare Investor Services PLC (the "Registrar") to whom the Company has delegated the provision of services.

We tailored the scope of our audit to reflect our risk assessment, taking into account such factors as the types of investments within the Company, the involvement of the Administrator, the accounting processes and controls, and the industry in which the Company operates.

The scope of our audit was influenced by our application of materiality. We set certain quantitative thresholds for materiality. These together with qualitative considerations, helped us to determine the scope of our audit and the nature, timing and extent of our audit procedures on the individual Financial Statement line items and disclosures and in the evaluation of the effect of misstatements, both individually and in aggregate on the Financial Statements as a whole.

Key audit matters

Key audit matters are those matters that, in our professional judgement, were of most significance in our audit of the Financial Statements of the current period and include the most significant assessed risks of material misstatement (whether or not due to fraud) that we identified. These matters included those which had the greatest effect on: the overall audit strategy; the allocation of resources in the audit; and directing the efforts of the engagement team. These matters were addressed in the context of our audit of the Financial Statements as a whole, and in forming our opinion thereon, we do not provide a separate opinion on these matters.

We summarise below the key audit matter in arriving at our audit opinion above, together with how our audit addressed this matter and the results of our audit work in relation to this matter.

Key audit matter	How our audit addressed the key audit matter and our conclusions
Key dualt matter	The set and the set the set and the set and the set of

Valuation of level 3 investments

(as per page 57 (Audit and Risk Committee Report), pages 77 and 78 (Accounting Policies) and Note 11).

The valuation of the level 3 portfolio at 31 December 2023 was £83.96m (2022: £76.27m).

As this is the largest component of the Company's Balance sheet, and there is a high degree of estimation and subjectivity in the valuation of level 3 investments, it has been designated as a key audit matter, being one of the most significant assessed risks of material misstatements due to fraud or error.

The level 3 investments are valued in accordance with the revised International Private Equity and Venture Capital (IPEV) valuation guidelines. Significant judgement is required in applying these principles and determining certain inputs to the valuation models. We have performed a walkthrough of the level 3 investment valuation process to evaluate the design of the process and implementation of key controls.


We obtained evidence that the Manager's Valuation Committee review the valuation of the level 3 investments.

We obtained evidence of the Board's challenge and approval of the valuation of the level 3 investments.

We stratified the portfolio of the level 3 investments according to risk, considering the value of individual investments, the movement in fair value and the inherent risk factors associated with each valuation basis. We then selected a sample of investments for testing, to ensure appropriate coverage of each strata of the portfolio.

For the sample of level 3 investments, we:

- Assessed the degree to which the valuations are subject to estimation uncertainty and the degree to which the selection and application of the valuation method, assumptions and data are affected by complexity and subjectivity, to understand the specific risks of each valuation.
- Based on the specific risks identified, for certain investments in our sample, we engaged our specialist corporate finance team, to challenge the appropriateness of certain judgements, such as multiples and discounts.
- Obtained an understanding of the sector for each investee company for the period being audited, making enquiries of management.
- Corroborated data used in the valuation models to independent sources, assessing if market conditions meet management's expectations and any forecasts used in the valuation models are suitable, consistent and the data is relevant and reliable, including considering any contradictory data identified.
- Reperformed the calculation of the valuation models to ensure mathematical accuracy.
- Assessed whether the valuation methodologies were in line with the accounting policies, FRS 102 and IPEV guidelines.
- Where appropriate based on the valuation methodology applied, we developed an auditor's point estimate or range.
- We performed back-testing over investment disposals (proceeds vs most recent valuation) to assess for potential management bias in the valuation process.
- From our completion of these procedures, we identified no material misstatements in relation to the valuation of the level 3 investments.



Our application of materiality

We define materiality as the magnitude of misstatement in the Financial Statements that makes it probable that the economic decisions of a reasonably knowledgeable person would be changed or influenced. We use materiality in determining the nature and extent of our work and in evaluating the results of that work.

Materiality measure	Value
Materiality for the Financial Statements as a whole – we have set materiality as 2% of net assets as we believe that net assets is the primary performance measure used by investors and is the key driver of shareholder value.	£2.11m
We determined the measurement percentage to be commensurate with the risk and complexity of the audit and the Company's listed status.	
Performance materiality – performance materiality represents amounts set by the auditor at less than materiality for the Financial Statements as a whole, to reduce to an appropriately low level the probability that the aggregate of uncorrected and undetected misstatements exceeds materiality for the Financial Statements as a whole.	£1.05m
In setting this we consider the Company's overall control environment and any experience of the audit that indicates a lower risk of material misstatements. Based on our judgements of these factors we have set performance materiality at 50% of our overall Financial Statement materiality as this is our first year as auditor.	
Specific Materiality - recognising that there are transactions and balances of a lesser amount which could influence the understanding of users of the Financial Statements we calculate a lower level of materiality for testing such areas.	£0.11m
Specifically, given the importance of the distinction between revenue and capital for the Company, we applied a separate testing threshold for the revenue column of the income statement set at the higher of 5% of the revenue profit on ordinary activities before taxation and our Audit and Risk Committee reporting threshold.	
We have also set a separate materiality in respect of related party transactions and Directors' remuneration.	
We used our judgement in setting these thresholds and considered our experience and industry benchmarks for specific materiality.	
Audit and Risk Committee reporting threshold – we agreed with the Audit and Risk Committee that we would report to them all differences in excess of 5% of overall materiality in addition to other identified misstatements that warranted reporting on qualitative grounds, in our view. For example, an immaterial misstatement as a result of fraud.	£0.11m

During the course of the audit, we reassessed initial materiality and found no reason to alter the basis of calculation used at year-end.

Conclusions relating to going concern

In auditing the Financial Statements, we have concluded that the Directors' use of the going concern basis of accounting in the preparation of the Financial Statements is appropriate. Our evaluation of the Directors' assessment of the Company's ability to continue to adopt the going concern basis of accounting included:

• Evaluating management's method of assessing going concern, including consideration of market conditions and uncertainties;

- Assessing and challenging the forecast cashflows and associated sensitivity modelling used by the Directors in support of their going concern assessment;
- Obtaining and recalculating management's assessment of the Company's ongoing maintenance of venture capital trust status; and
- Assessing the adequacy of the Company's going concern disclosures included in the Annual Report.

Based on the work we have performed, we have not identified any material uncertainties relating to events or conditions that, individually or collectively, may cast significant doubt on the Company's ability to continue as a going concern for a period of at least twelve months from when the Financial Statements are authorised for issue. In relation to the Company's reporting on how it has applied the UK Corporate Governance Code, we have nothing material to add or draw attention to in relation to the Directors' statement in the Financial Statements about whether the Directors considered it appropriate to adopt the going concern basis of accounting.

Our responsibilities and the responsibilities of the Directors with respect to going concern are described in the relevant sections of this report.

Other information

The other information comprises the information included in the Annual Report other than the Financial Statements and our auditor's report thereon. The Directors are responsible for the other information contained within the Annual Report. Our opinion on the Financial Statements does not cover the other information and, except to the extent otherwise explicitly stated in our report, we do not express any form of assurance conclusion thereon.

Our responsibility is to read the other information and, in doing so, consider whether the other information is materially inconsistent with the Financial Statements or our knowledge obtained in the course of the audit, or otherwise appears to be materially misstated. If we identify such material inconsistencies or apparent material misstatements, we are required to determine whether this gives rise to a material misstatement in the Financial Statements themselves. If, based on the work we have performed, we conclude that there is a material misstatement of this other information, we are required to report that fact.

We have nothing to report in this regard.

Opinions on other matters prescribed by the Companies Act 2006

In our opinion, the part of the Directors' Remuneration Report to be audited has been properly prepared in accordance with the Companies Act 2006.

In our opinion, based on the work undertaken in the course of the audit:


- The information given in the Strategic Report and the Directors' Report for the financial year for which the Financial Statements are prepared is consistent with the Financial Statements; and
- The Strategic Report and the Directors' Report have been prepared in accordance with applicable legal requirements.

Matters on which we are required to report by exception

In the light of the knowledge and understanding of the Company and its environment obtained in the course of the audit, we have not identified material misstatements in the Strategic Report or the Directors' Report.

We have nothing to report in respect of the following matters in relation to which the Companies Act 2006 requires us to report to you if, in our opinion:

- Adequate accounting records have not been kept by the Company, or returns adequate for our audit have not been received from branches not visited by us; or
- The Financial Statements and the part of the Directors' Remuneration Report to be audited are not in agreement with the accounting records and returns; or



- Certain disclosures of Directors' remuneration specified by law are not made; or
- We have not received all the information and explanations we require for our audit; or
- A corporate governance statement has not been prepared by the Company.

Corporate governance statement

The Listing Rules require us to review the Directors' statement in relation to going concern, longer-term viability and that part of the Corporate Governance Statement relating to the Company's compliance with the provisions of the UK Corporate Governance Code specified for our review.

Based on the work undertaken as part of our audit, we have concluded that each of the following elements of the Corporate Governance Statement is materially consistent with the Financial Statements or our knowledge obtained during the audit:

- The Directors' statement with regards to the appropriateness of adopting the going concern basis of accounting and any material uncertainties identified set out on page 46;
- The Directors' explanation as to its assessment of the Company's prospects, the period this assessment covers and why the period is appropriate set out on page 26;
- The Directors' statement on whether it has a reasonable expectation that the Company will be able to continue in operation and meet its liabilities set out on page 26;
- The Directors' statement on whether the Accounts and Financial Statements are fair, balanced and understandable set out on page 52;
- The Board's confirmation that it has carried out a robust assessment of the emerging and principal risks set out on page 22;
- The section of the annual report that describes the review of the effectiveness of risk management and internal control systems set out on pages 58 and 59; and
- The section describing the work of the Audit and Risk Committee set out on pages 55 to 58.

Responsibilities of Directors

As explained more fully in the Directors' responsibilities statement set out on page 52, the Directors are

responsible for the preparation of the Financial Statements and for being satisfied that they give a true and fair view, and for such internal control as the Directors determine is necessary to enable the preparation of Financial Statements that are free from material misstatement, whether due to fraud or error.

In preparing the Financial Statements, the Directors are responsible for assessing the Company's ability to continue as a going concern, disclosing, as applicable, matters related to going concern and using the going concern basis of accounting unless the Directors either intend to liquidate the Company or to cease operations, or have no realistic alternative but to do so.

Auditor's responsibilities for the audit of the Financial Statements

Our objectives are to obtain reasonable assurance about whether the Financial Statements as a whole are free from material misstatement, whether due to fraud or error, and to issue an auditor's report that includes our opinion. Reasonable assurance is a high level of assurance but is not a guarantee that an audit conducted in accordance with ISAs (UK) will always detect a material misstatement when it exists. Misstatements can arise from fraud or error and are considered material if, individually or in the aggregate, they could reasonably be expected to influence the economic decisions of users taken on the basis of these Financial Statements.

A further description of our responsibilities for the audit of the Financial Statements is located on the Financial Reporting Council's website at: http://www.frc.org.uk/ auditorsresponsibilities. This description forms part of our auditor's report.

Extent the audit was considered capable of detecting irregularities, including fraud

Irregularities, including fraud, are instances of noncompliance with laws and regulations. We design procedures in line with our responsibilities, outlined above, to detect material misstatements in respect of irregularities, including fraud. The extent to which our procedures are capable of detecting irregularities, including fraud is detailed below.

We assessed whether the engagement team collectively had the appropriate competence and

capabilities to identify or recognise non-compliance with laws and regulations by considering their experience, past performance and support available.

All engagement team members were briefed on relevant identified laws and regulations and potential fraud risks at the planning stage of the audit. Engagement team members were reminded to remain alert to any indications of fraud or non-compliance with laws and regulations throughout the audit.

We obtained an understanding of the legal and regulatory frameworks that are applicable to the Company and the sector in which it operates, focusing on those provisions that had a direct effect on the determination of material amounts and disclosures in the Financial Statements. The most relevant frameworks we identified include:

- Companies Act 2006;
- FCA listing and DTR rules;
- The principles of the UK Corporate Governance Code applied by the AIC Code of Corporate Governance (the "AIC Code");
- Industry practice represented by the Statement of Recommended Practice: Financial Statements of Investment Trust Companies and Venture Capital Trusts ("the SORP");
- Financial Reporting Standard 102; and
- The Company's qualification as a Venture Capital Trust under section 274 of the Income Tax Act 2007.

We gained an understanding of how the Company is complying with these laws and regulations by making enquiries of management and those charged with governance. We corroborated these enquiries through our review of relevant correspondence with regulatory bodies and board meeting minutes.

We assessed the susceptibility of the Company's Financial Statements to material misstatement, including how fraud might occur, by meeting with management and those charged with governance to understand where it was considered there was susceptibility to fraud. This evaluation also considered how management and those charged with governance were remunerated and whether this provided an incentive for fraudulent activity. We considered the overall control environment and how management and those charged with governance oversee the implementation and operation of controls. We identified a heightened fraud risk in relation to the valuation of level 3 investments (audit procedures performed in response to this risk are set out in the section on key audit matter above) and management override of controls (procedures performed in response to this risk are set out below).

In addition to the above, the following procedures were performed to provide reasonable assurance that the Financial Statements were free of material fraud or error:

- Reviewing minutes of meetings of those charged with governance for reference to: breaches of laws and regulation or for any indication of any potential litigation and claims; and events or conditions that could indicate an incentive to commit fraud or provide an opportunity to commit fraud;
- Performing audit work procedures over the risk of management override of controls, including testing of journal entries and other adjustments for appropriateness, recalculating the investment management and performance incentive fees, evaluating the business rationale of significant transactions outside the course of normal business and reviewing judgements made by management in their calculation of accounting estimates for potential management bias;
- Completion of appropriate checklists and use of our experience to assess the Company's compliance with the Companies Act 2006 and the Listing Rules; and
- Agreement of the Financial Statement disclosures to supporting documentation.

Our audit procedures were designed to respond to the risk of material misstatements in the Financial Statements, recognising that the risk of not detecting a material misstatement due to fraud is higher than the risk of not detecting one resulting from error, as fraud may involve intentional concealment, forgery, collusion, omission or misrepresentation. There are inherent limitations in the audit procedures described above and the further removed non-compliance with laws and regulations is from the events and transactions reflected in the Financial Statements, the less likely we would become aware of it.

Other matters which we are required to address

Following the recommendation of the Audit and Risk Committee, we were appointed by the Board on 30 October 2023 to audit the Financial Statements for the year ended 31 December 2023 and subsequent financial periods. The period of our total uninterrupted engagement is one year, covering the year ended 31 December 2023.

The non-audit services prohibited by the FRC's Ethical Standard were not provided to the Company and we remain independent of the Company in conducting our audit.

Our audit opinion is consistent with the additional report to the Audit and Risk Committee.

Use of our report

This report is made solely to the Company's members, as a body, in accordance with Chapter 3 of Part 16 of the Companies Act 2006. Our audit work has been undertaken so that we might state to the Company's members those matters we are required to state to them in an auditor's report and for no other purpose. To the fullest extent permitted by law, we do not accept or assume responsibility to anyone other than the Company and the Company's members as a body, for our audit work, for this report, or for the opinions we have formed.

Richard Sutherland (Senior Statutory Auditor)

For and on behalf of Johnston Carmichael LLP Statutory Auditor Edinburgh, United Kingdom

19 April 2024

Company information and Financials

INCOME STATEMENT


		Year ended 31 December 2023			Year end	ed 31 Decem	ber 2022
		Revenue	Capital	Total	Revenue	Capital	Total
	Note	£'000	£'000	£'000	£'000	£'000	£'000
Gains on investments	2	-	3,306	3,306	-	2,237	2,237
Investment income	3	1,498	-	1,498	1,079	-	1,079
Investment Manager's fees	4	(219)	(1,985)	(2,204)	(214)	(1,923)	(2,137)
Other expenses	5	(464)	-	(464)	(453)	-	(453)
Profit on ordinary activities before tax		815	1,321	2,136	412	314	726
Tax on ordinary activities	7	-	-	-	-	-	-
Profit and total comprehensive income attributable to shareholders		815	1,321	2,136	412	314	726
Basic and diluted return per share (pence)*	9	0.16	0.26	0.42	0.09	0.07	0.16

*adjusted for treasury shares

The accompanying notes on pages 77 to 91 form an integral part of these Financial Statements.

The total column of this Income statement represents the profit and loss account of the Company. The supplementary revenue and capital columns have been prepared under guidance published by The Association of Investment Companies.

All gains and losses are recognised in the Income statement and all items in the above statement are derived from continuing operations.



BALANCE SHEET

	31 December 20		31 December 2022
	Note	£'000	£'000
Fixed assets investments	10	84,105	76,706
Current assets			
Trade and other receivables	12	1,884	1,773
Cash in bank and at hand		20,196	26,179
		22,080	27,952
Payables: amounts falling due within one year			
Trade and other payables	13	(695)	(659)
Net current assets		21,385	27,293
Total assets less current liabilities		105,490	103,999
Equity attributable to equity holders			
Called-up share capital	14	6,057	5,757
Share premium		21,388	13,888
Capital redemption reserve		64	-
Unrealised capital reserve		31,363	27,634
Realised capital reserve		4,267	6,675
Other distributable reserve		42,351	50,045
Total equity shareholders' funds		105,490	103,999
Basic and diluted net asset value per share (pence)*	15	20.37	20.95

*excluding treasury shares

The accompanying notes on pages 77 to 91 form an integral part of these Financial Statements.

The Financial Statements were approved by the Board of Directors and authorised for issue on 19 April 2024 and were signed on its behalf by:

Fiona Wollocombe Chairman Company number: 03139019

STATEMENT OF CHANGES IN EQUITY

	Called- up share capital	Share premium	Capital redemption reserve	Unrealised capital reserve	Realised capital reserve*	Other distributable reserve*	Total
	£'000	£'000	£'000	£'000	£'000	£'000	£'000
At 1 January 2023	5,757	13,888		27,634	6,675		103,999
Profit/(loss) and total comprehensive income for the period	-	-		2,441	(1,120)	815	2,136
Transfer of previously unrealised losses on disposal of investments	-	-		1,288	(1,288)	-	-
Purchase of own shares for treasury	-	-	-	-	-	(1,751)	(1,751)
Purchase of own shares for cancellation	(64)	-	64	-	-	(1,256)	(1,256)
Issue of equity	364	7,720	-	-	-	-	8,084
Cost of issue of equity	-	(220)	-	-	-	-	(220)
Dividends paid	-	-	-	-	-	(5,502)	(5,502)
At 31 December 2023	6,057	21,388	64	31,363	4,267	42,351	105,490
At 1 January 2022	5,103	60,854	11	29,199	4,796	1,868	101,831
(Loss)/profit and total comprehensive income for the period	-	-	-	(1,269)	1,583	412	726
Transfer of previously unrealised gains on disposal of investments	-	-	-	(296)	296	-	-
Purchase of own shares for treasury	-	-	-	-	-	(2,254)	(2,254)
Issue of equity	654	14,247	-	-	-	-	14,901
Cost of issue of equity	-	(359)	-	-	-	-	(359)
Dividends paid	-	-	-	-	-	(10,846)	(10,846)
Cancellation of share premium and capital redemption reserve	-	(60,854)	(11)	-	-	60,865	-
At 31 December 2022	5,757	13,888	-	27,634	6,675	50,045	103,999

*These reserves include an amount of £17,164,000 (2022: £22,036,000) which is considered distributable. Over the next two years an additional £25,029,000 will become distributable. This is due to the HMRC requirement that the Company cannot use capital raised in the past three years to make a payment or distribution to shareholders. On 1 January 2024, £9,656,000 became distributable in line with this.

The accompanying notes on pages 77 to 91 form an integral part of these Financial Statements.

The nature of each reserve is described in note 1 on pages 78 and 79.

STATEMENT OF CASH FLOWS

	Year ended	Year ended
	31 December 2023	31 December 2022
	£'000	£'000
Cash flow from operating activities		
Investment income received	798	725
Deposit interest received	376	68
Income from fixed term funds received	254	59
Dividend income received	115	125
Investment Manager's fees paid	(2,177)	(3,166)
Other cash payments	(458)	(448)
UK corporation tax paid		-
Net cash flow generated from operating activities	(1,092)	(2,637)
Cash flow from investing activities		
Purchase of fixed asset investments*	(6,526)	(15,249)
Proceeds from disposals of fixed asset investments*	2,246	8,818
Net cash flow generated from investing activities	(4,280)	(6,431)
Cash flow from financing activities		
Proceeds from issue of share capital	7,080	12,926
Cost of issue of equity**	(40)	(52)
Purchase of own shares	(3,007)	(2,254)
Equity dividends paid (net of Dividend Reinvestment Scheme)	(4,644)	(9,218)
Net cash flow generated from financing activities	(611)	1,402
Decrease in cash in bank and at hand	(5,983)	(7,666)
Cash in bank and at hand at start of the year	26,179	33,845
Cash in bank and at hand at end of the year	20,195	26,179

* Purchases and disposals detailed above do not agree to note 10 due to restructuring of investments, conversion of convertible loan stock and settlement receivables and payables.

** The cost of issue of equity does not agree to the Statement of changes in equity due to prospectus fundraising amounts being received net of fees.

The accompanying notes on pages 77 to 91 form an integral part of these Financial Statements.

NOTES TO THE FINANCIAL STATEMENTS

1. Accounting policies

Basis of accounting

The Financial Statements have been prepared in accordance with applicable United Kingdom law and accounting standards, including Financial Reporting Standard 102 ("FRS 102"), and with the Statement of Recommended Practice "Financial Statements of Investment Trust Companies and Venture Capital Trusts" ("SORP") issued by The Association of Investment Companies ("AIC"). The Financial Statements have been prepared on a going concern basis and further details can be found in the Directors' report on page 46.

The preparation of the Financial Statements requires management to make judgements and estimates that affect the application of policies and reported amounts of assets, liabilities, income and expenses. The most critical estimates and judgements relate to the determination of carrying value of investments at Fair Value Through Profit and Loss ("FVTPL") in accordance with FRS 102 sections 11 and 12. The Company values investments by following the International Private Equity and Venture Capital Valuation ("IPEV") Guidelines as updated in 2022 and further detail on the valuation techniques used are outlined below.

Company information can be found on page 4.

Fixed asset investments

The Company's business is investing in financial assets with a view to profiting from their total return in the form of income and capital growth. This portfolio of financial assets is managed and its performance evaluated on a fair value basis, in accordance with a documented investment policy, and information about the portfolio is provided internally on that basis to the Board.

In accordance with the requirements of FRS 102, those undertakings in which the Company holds more than 20% of the equity as part of an investment portfolio are not accounted for using the equity method. In these circumstances the investment is measured at FVTPL.

Upon initial recognition (using trade date accounting) investments, including loan stock, are classified by the Company as FVTPL and are included at their initial fair value, which is cost (excluding expenses incidental to the acquisition which are written off to the Income statement).

Subsequently, the investments are valued at 'fair value', which is measured as follows:

- Investments listed on recognised exchanges are valued at their bid prices at the end of the accounting period or otherwise at fair value based on published price quotations.
- Unquoted investments, where there is not an active market, are valued using an appropriate valuation technique in accordance with the IPEV Guidelines. Indicators of fair value are derived using established methodologies including earnings multiples, revenue multiples, the level of third party offers received, cost or price of recent investment rounds, net assets and industry valuation benchmarks. Where price of recent investment is used as a starting point for estimating fair value at subsequent measurement dates, this has been benchmarked using an appropriate valuation technique permitted by the IPEV guidelines.
- In situations where cost or price of recent investment is used, consideration is given to the circumstances of the portfolio company since that date in determining fair value. This includes consideration of whether there is any evidence of deterioration or strong definable evidence of an increase in value. In the absence of these indicators, other valuation techniques are employed to conclude on the fair value as at the measurement date. Examples of events or changes that could indicate a diminution include:
 - the performance and/or prospects of the underlying business are significantly below the expectations on which the investment was based;
 - a significant adverse change either in the portfolio company's business or in the technological, market, economic, legal or regulatory environment in which the business operates; or
 - market conditions have deteriorated, which may be indicated by a fall in the share prices of quoted businesses operating in the same or related sectors.

Investments are recognised as financial assets on legal completion of the investment contract and are de-recognised on legal completion of the sale of an investment.

Dividend income is not recognised as part of the fair value movement of an investment, but is recognised separately as investment income through the Income statement when a share becomes ex-dividend.

Current assets and payables

Receivables (including debtors due after more than one year), payables and cash are carried at amortised cost, in accordance with FRS 102. Debtors due after more than one year meet the definition of a financing transaction held at amortised cost, and interest will be recognised through capital over the credit period using the effective interest method. There are no financial liabilities other than payables.

Investment income

Dividend income

Dividend income is included in revenue when the investment is quoted ex-dividend.

Unquoted loan stock income

Fixed returns on non-equity shares and debt securities are recognised when the Company's right to receive payment and expect settlement is established. Where interest is rolled up and/or payable at redemption then it is recognised as income unless there is reasonable doubt as to its receipt.

Fixed term funds income

Income from fixed term funds is recognised on an accruals basis using the rate of interest agreed with the bank.

Bank deposit income

Interest income is recognised on an accruals basis using the rate of interest agreed with the bank.

Investment management fee, performance incentive fee and other expenses

All expenses have been accounted for on an accruals basis. Expenses are charged through the other distributable reserve except the following which are charged through the realised capital reserve:

- 90% of management fees and 100% of performance incentive fees, if any, are allocated to the realised capital reserve; and
- expenses which are incidental to the purchase or disposal of an investment are charged through the realised capital reserve.

Taxation

Taxation is applied on a current basis in accordance with FRS 102. Current tax is tax payable (refundable) in respect of the taxable profit (tax loss) for the current period or past reporting periods using the tax rates and laws that have been enacted or substantively enacted at the financial reporting date. Taxation associated with capital expenses is applied in accordance with the SORP.

Deferred tax is provided in full on all timing differences at the reporting date. Timing differences are differences between taxable profits and total comprehensive income as stated in the Financial Statements that arise from the inclusion of income and expenses in tax assessments in periods different from those in which they are recognised in the Financial Statements. As a VCT the Company has an exemption from tax on capital gains. The Company intends to continue meeting the conditions required to obtain approval as a VCT for the foreseeable future. The Company therefore, should have no material deferred tax timing differences arising in respect of the revaluation or disposal of investments and the Company has not provided for any deferred tax.

Share capital and reserves

Called-up share capital

This reserve accounts for the nominal value of the shares.

Share premium

This reserve accounts for the difference between the price paid for the Company's shares and the nominal value of those shares, less issue costs.

Capital redemption reserve

This reserve accounts for amounts by which the issued share capital is diminished through the repurchase and cancellation of the Company's own shares.

Unrealised capital reserve

Increases and decreases in the valuation of investments held at the year end against cost are included in this reserve.

Realised capital reserve

The following are disclosed in this reserve:

 gains and losses compared to cost on the realisation of investments or permanent diminution in value (including gains recognised on the realisation of investment where consideration is deferred and not distributable as a matter of law);

- finance income in respect of the unwinding of the discount on deferred consideration that is not distributable as a matter of law;
- expenses, together with the related taxation effect, charged in accordance with the above policies; and
- dividends paid to equity holders where paid out by capital.

Other distributable reserve

The special reserve, treasury share reserve and the revenue reserve were combined in 2012 to form a single reserve named other distributable reserve.

This reserve accounts for movements from the revenue column of the Income statement, the payment of dividends, the buy-back of shares and other non-capital realised movements.

2. Gains on investments

Dividends

Dividends by the Company are accounted for in the period in which the dividend is paid or approved at the AGM.

Unclaimed dividends older than a period of twelve years from the dividend declaration date are forfeited and returned to the Company in accordance with the terms of the Articles of Association.

Segmental reporting

The Directors are of the opinion that the Company is engaged in a single operating segment of business, being investment in smaller companies principally based in the UK.

	Year ended	Year ended
	31 December 2023	31 December 2022
	£'000	£'000
Unrealised gains/(losses) on fixed asset investments	2,441	(1,269)
Realised gains on fixed asset investments	603	3,282
Unwinding of discount on deferred consideration	262	224
	3,306	2,237

3. Investment income

	Year ended	Year ended
	31 December 2023	31 December 2022
	£'000	£'000
Loan stock interest	753	827
Bank interest	376	68
Income from fixed term funds	254	59
Dividend income	115	125
	1,498	1,079

4. Investment Manager's fees

	Year ended	Year ended
	31 December 2023	31 December 2022
	£'000	£'000
Investment management fee charged to revenue	219	214
Investment management fee charged to capital	1,985	1,923
	2,204	2,137

Further details of the Management agreement under which the investment management fee and performance incentive fee are paid are given in the Strategic report on page 18.

Notes to the Financial Statements

During the year, £2,204,000 (2022: £2,137,000) of management fees and £50,000 (2022: £50,000) of administration fees were purchased by the Company from Albion Capital Group LLP. There is no performance incentive fee payable this year (2022: £nil). At the financial year end, the amount due to Albion Capital Group LLP in respect of these services disclosed within payables was £561,000 (2022: £534,000).

Albion Capital Group LLP is, from time-to-time, eligible to receive arrangement fees and monitoring fees from portfolio companies. During the year ended 31 December 2023, fees of £152,000 (2022: £274,000) attributable to the investments of the Company were paid pursuant to these arrangements.

Albion Capital Group LLP, its partners and staff hold 3,498,456 Ordinary shares in the Company as at 31 December 2023.

The Company has entered into an offer agreement relating to the Offers with the Company's investment manager Albion Capital Group LLP, pursuant to which Albion Capital will receive a fee of 2.5% of the gross proceeds of the 2022/23 Offer, and 3.0% of the gross proceeds of the 2023/24 Offer, and out of which Albion Capital will pay the costs of the Offers, as detailed in the Prospectus.

5. Other expenses

	Year ended	Year ended
	31 December 2023	31 December 2022
	£'000	£'000
Directors' fees (including NIC)	104	120
Auditor's remuneration for statutory audit services (excluding VAT)	53	48
Secretarial and administration fee	50	50
Other administrative expenses	257	235
	464	453

6. Directors' fees

	Year ended	Year ended
	31 December 2023	31 December 2022
	£'000	£'000
Directors' fees	95	110
National insurance	9	10
	104	120

The Company's key management personnel are the Directors. Further information regarding Directors' remuneration can be found in the Directors' remuneration report on page 61.

7. Tax on ordinary activities

	Year ended 31 December 2023	Year ended 31 December 2022
	£'000	£'000
UK Corporation tax payable	-	-
	V I I	
	Year ended	Year ended
	31 December 2023	31 December 2022
Reconciliation of profit on ordinary activities to taxation charge	£'000	£'000
Profit on ordinary activities before taxation	2,136	726
Tax charge on profit at the effective UK corporation tax rate of 23.45% (2022:		
19.00%)	501	138
Effects of:		
Non-taxable gains	(775)	(425)
Non-taxable income	(27)	(24)
Unutilised management expenses	301	311
		-

The tax charge for the year shown in the Income statement is lower than the effective rate of corporation tax in the UK of 23.45% (2022: 19.00%). The differences are explained above. From April 2023 the Company's rate of corporation tax increased from 19% to 25%, therefore the average rate is 23.45% for the year ended 31 December 2023.

The Company has excess management expenses of £16,854,000 (2022: £15,569,000) that are available for offset against future profits. A deferred tax asset of £4,213,000 (2022: £3,892,000) has not been recognised in respect of those losses as they will be recoverable only to the extent that the Company has sufficient future taxable profits.

There is no expiry date on timing differences, unused tax losses or tax credits.

8. Dividends

	Year ended	Year ended
	31 December 2023	31 December 2022
	£'000	£'000
First dividend of 0.52 pence per share paid on 28 April 2023 (29 April 2022: 0.58 pence per share)	2,743	2,742
Second dividend of 0.53 pence per share paid on 31 October 2023 (31 October 2022: 0.58 pence per share)	2,767	2,761
Special dividend of 1.14 pence per share paid on 29 July 2022	-	5,385
Unclaimed dividends returned to the Company	(8)	(42)
	5,502	10,846

The Directors have declared a first dividend of 0.51 pence per share for the year ending 31 December 2024, which will amount to approximately £2,883,000. This dividend will be paid on 30 April 2024 to shareholders on the register on 12 April 2024.

9. Basic and diluted return per share

	Year ended 31 December 2023			Year ended 31 December 2022		
	Revenue	Capital	Total	Revenue	Capital	Total
Return attributable to shareholders (£'000)	815	1,321	2,136	412	314	726
Weighted average shares in issue (adjusted for treasury shares)	516,008,195				471,274,000	
Return attributable per equity share (pence)	0.16	0.26	0.42	0.09	0.07	0.16

The weighted average number of Ordinary shares is calculated after adjusting for treasury shares of 87,982,092 (2022: 79,380,503).

There are no convertible instruments, derivatives or contingent share agreements in issue so basic and diluted return per share are the same.

10. Fixed asset investments

	31 December 2023	31 December 2022
Investments held at fair value through profit or loss	£'000	£'000
Unquoted equity and preference shares	73,307	63,666
Quoted equity	141	437
Unquoted loan stock	10,657	12,603
	84,105	76,706

	31 December 2023	31 December 2022
	£'000	£'000
Opening valuation	76,706	66,996
Purchases at cost	7,171	16,286
Disposal proceeds	(2,772)	(8,691)
Realised gains	603	3,282
Movement in loan stock accrued income	(44)	102
Movement in unrealised gains/(losses)	2,441	(1,269)
Closing valuation	84,105	76,706
Movement in loan stock accrued income		
Opening accumulated loan stock accrued income	270	168
Movement in loan stock accrued income	(44)	102
Closing accumulated loan stock accrued income	226	270
Movement in unrealised gains		
Opening accumulated unrealised gains	27,622	29,187
Transfer of previously unrealised (losses)/gains to realised reserve on disposal of		
investments	1,288	(296)
Movement in unrealised gains/(losses)	2,441	(1,269)
Closing accumulated unrealised gains	31,351	27,622
Historical cost basis		
Opening book cost	48,813	37,641
Purchases at cost	7,171	16,286
Sales at cost	(3,457)	(5,114)
Closing book cost	52,527	48,813

Purchases and disposals detailed above may not agree to purchases and disposals in the Statement of cash flows due to restructuring of investments, conversion of convertible loan stock and settlement of receivables and payables.

Loan stock accrued income above, represents only the loan stock interest which has been recognised as revenue on the basis that it is expected to be received in accordance with the accounting policy in note 1. Where loan stock interest does not meet the note 1 recognition criteria for investment income, it forms part of the investment valuation where this is supported by the overall valuation of the portfolio company, and is included within the unrealised gains and losses on investments.

Amounts shown as cost represent the acquisition cost in the case of investments made by the Company and/or the valuation attributed to the investments acquired from other VCTs at the dates of merger, plus any subsequent acquisition cost.

The Company does not hold any assets as the result of the enforcement of security during the period, and believes that the carrying values for both impaired and past due assets are covered by the value of security held for these loan stock investments.

	31 December 2023	31 December 2022
Valuation methodology	£'000	£'000
Cost and price of recent investment (calibrated and reviewed for impairment)	39,767	39,203
Revenue multiple	31,179	23,255
Discounted cash flow (supported by third party valuation)	10,072	10,873
Earnings multiple	1,945	1,998
Earnings multiple (supported by third party valuation)	569	557
Net assets	344	383
Bid price	141	437
Discounted offer price	88	-
	84,105	76,706

Fixed asset investments are valued at fair value in accordance with the IPEV guidelines as follows:

When using the cost or price of recent investment in the valuations, the Company looks to re-calibrate this price at each valuation point by reviewing progress within the investment, comparing against the initial investment thesis, assessing if there are any significant events or milestones that would indicate the value of the investment has changed and considering whether a market-based methodology (i.e. using multiples from comparable public companies) or a discounted cashflow forecast would be more appropriate. The background to the transaction is also considered when the price of investment may not be an appropriate measure of fair value, for example, disproportionate dilution of existing investors from a new investor coming on board or the market conditions at the time of investment no longer being a true reflection of fair value.

The main inputs into the calibration exercise, and for the valuation models using multiples, are revenue, EBITDA and P/E multiples (based on the most recent revenue, EBITDA or earnings achieved and equivalent corresponding revenue, EBITDA or earnings multiples of comparable companies), quality of earnings assessments and comparability difference adjustments. Revenue multiples are often used, rather than EBITDA or earnings, due to the nature of the Company's investments, being in growth and technology companies which are not normally expected to achieve profitability or scale for a number of years. Where an investment has achieved scale and profitability the Company would normally then expect to switch to using an EBITDA or earnings multiple methodology.

In the calibration exercise and in determining the valuation for the Company's equity instruments, comparable trading multiples are used. In accordance with the Company's policy, appropriate comparable companies based on industry, size, developmental stage, revenue generation and strategy are determined and a trading multiple for each comparable company identified is then calculated. The multiple is calculated by dividing the enterprise value of the comparable group by its revenue, EBITDA or earnings. The trading multiple is then adjusted for

Notes to the Financial Statements

considerations such as illiquidity, marketability and other differences, advantages and disadvantages between the portfolio company and the comparable public companies based on company specific facts and circumstances.

As part of the valuation process, the majority of the asset backed businesses also have an annual external third party valuation done to support the investment managers valuations. The third party valuers are experts in their fields, and have access to many similar business transactions in those specialty areas, and form part of the Manager's fair value assessment.

Fair value investments had the following movements between valuation methodologies between 31 December 2022 and 31 December 2023:

	Value as at	
Change in valuation methodology	31 December 2023	
(2022 to 2023)	£'000	Explanatory Note
Cost and price of recent investment (calibrated and reviewed for impairment) to revenue multiple	7,593	Revenue multiple more relevant based on current trading
Revenue multiple to cost and price of recent investment (calibrated and reviewed for impairment)	611	Recent funding rounds

The valuation will be the most appropriate valuation methodology for an investment within its market, with regard to the financial health of the investment and the IPEV Guidelines. The Directors believe that, within these parameters, these are the most appropriate methods of valuation as at 31 December 2023.

FRS 102 and the SORP requires the Company to disclose the inputs to the valuation methods applied to its investments measured at FVTPL in a fair value hierarchy. The table below sets out fair value hierarchy definitions using FRS 102 s.11.27.

Fair value hierarchy	Definition
Level 1	The unadjusted quoted price in an active market
Level 2	Inputs to valuations are from observable sources and are directly or indirectly derived from prices
Level 3	Inputs to valuations not based on observable market data

The quoted investment is valued in accordance with Level 1 valuation methods (Arecor Therapeutics PLC shown on page 28). Unquoted equity, preference shares and loan stock are all valued according to Level 3 valuation methods.

Investments held at fair value through profit or loss (Level 3) had the following movements:

	31 December 2023	31 December 2022
	£'000	£'000
Opening valuation	76,269	66,060
Purchases at cost	7,171	16,286
Unrealised gains/(losses)	2,484	(843)
Movement in loan stock accrued income	(44)	102
Realised gains on disposal	616	3,192
Disposal proceeds	(2,532)	(8,528)
Closing valuation	83,964	76,269

The Directors are required to consider the impact of changing one or more of the inputs used as part of the valuation process to reasonable possible alternative assumptions. 60% of the portfolio of investments, consisting of equity and loan stock, is based on recent investment price, discounted offer price, net assets and cost and therefore is not sensitised. For the remainder of the portfolio, the Board has considered the reasonable possible alternative input assumptions on the valuation of the portfolio and believes that changes to inputs (by adjusting the earnings and revenue multiples) could lead to a change in the fair value of the portfolio. The Board has reviewed the

Manager's adjusted inputs for a number of the largest portfolio companies (by value) which covers 26% of the portfolio, as shown in the table below. This has resulted in a total coverage of 86% of the portfolio of investments. The main inputs considered for each type of valuation are as follows:

Valuation technique	Portfolio company sector	Input	Base Case*	Change in input	Change in fair value of investments (£'000)	Change in NAV (pence per share)
Revenue multiple	Healthcare (including	Revenue	5.2x	+0.5x	908	0.18
	digital healthcare)	e) multiple		-0.5x	(908)	(0.18)
Revenue multiple	Software and other	Revenue	4.5x	+0.5x	829	0.16
	technology multiple		-0.5x	(829)	(0.16)	
Discounted cash flow	Renewable energy	Discount	6.5%	-0.5%	83	0.02
(supported by third party valuation)		rate		+0.5%	(77)	(0.01)

*As detailed in the accounting policies on page 77, the base case is based on market comparables, discounted where appropriate for marketability, in accordance with the IPEV guidelines.

The impact of these changes could result in an overall increase in the valuation of the equity investments by \pounds 1,820,000 (1.7%) or a decrease in the valuation of equity investments by \pounds 1,814,000 (1.7%).

11. Significant holdings

The principal activity of the Company is to select and hold a portfolio of investments in unquoted securities. Although the Company, through the Manager, will, in some cases, be represented on the board of the portfolio company, it will not ordinarily take a controlling interest or become involved in the management. The size and structure of companies with unquoted securities may result in certain holdings in the portfolio representing a participating interest without there being any partnership, joint venture or management consortium agreement.

The Company has interests of greater than 20% of the nominal value of any class (some of which are non-voting) of the allotted shares in the portfolio companies as at 31 December 2023 as described below. The investments listed below are held as part of an investment portfolio and therefore, as permitted by FRS 102, they are measured at fair value and are not accounted for using the equity method.

	Registered address and	Profit/(loss)	Aggregate capital and		
	country of	before tax	reserves	% class and	% total voting
Company	incorporation	£'000	£'000	share type	rights
Academia	CA 94108, USA	n/a	n/a	23.2% Preferred shares	2.3%
Sift	BS1 4EX, UK	(868)	(230)	42.1% Ordinary shares	42.1%

12. Current assets

	31 December 2023	31 December 2022
Trade and other receivables	£'000	£'000
Deferred consideration under one year	1,828	139
Other receivables	28	42
Prepayments and accrued income	28	26
Deferred consideration over one year	-	1,566
	1,884	1,773

Notes to the Financial Statements

The majority of the deferred consideration under one year relates to the sale of G. Network Communications Limited in December 2020. These proceeds were received in January 2024.

The Directors consider that the carrying amount of receivables is not materially different to their fair value.

13. Payables: amounts falling due within one year

	31 December 2023	31 December 2022
	£'000	£'000
Trade payables	48	19
Accruals and deferred income	647	640
	695	659

The Directors consider that the carrying amount of payables is not materially different to their fair value.

14. Called-up share capital

Allotted, called-up and fully paid	£'000
575,728,901 Ordinary shares of 1 penny each at 31 December 2022	5,757
36,369,220 Ordinary shares of 1 penny each issued during the year	364
6,366,677 Ordinary shares of 1 penny each cancelled during the year	(64)
605,731,444 Ordinary shares of 1 penny each at 31 December 2023	6,057
79,380,503 Ordinary shares of 1 penny each held in treasury at 31 December 2022	(794)
8,601,589 Ordinary shares of 1 penny each purchased during the year to be held in treasury	(86)
87,982,092 Ordinary shares of 1 penny each held in treasury at 31 December 2023	(880)
517,749,352 Ordinary shares of 1 penny each in circulation* at 31 December 2023	5,177

*Carrying one vote each

During the year the Company purchased 8,601,589 Ordinary shares (2022: 10,771,178) representing 1.4% of the issued Ordinary share capital as at 31 December 2023, at a cost of £1,751,000 (2022: £2,254,000), including stamp duty, to be held in treasury. The Company also purchased 6,366,677 Ordinary shares (2022: nil) representing 1.1% of the issued Ordinary share capital as at 31 December 2023, at a cost of £1,256,000 (2022: £nil), including stamp duty, for cancellation.

The Company holds a total of 87,982,092 Ordinary shares in treasury, representing 14.5% of the issued Ordinary share capital as at 31 December 2023.

Under the terms of the Dividend Reinvestment Scheme Circular dated 19 April 2011, the following new Ordinary shares of nominal value 1 penny per share were allotted during the year:

Date of allotment	Number of shares allotted	Aggregate nominal value of shares (£'000)	Issue price (pence per share)	Net invested (£'000)	Opening market price on allotment date (pence per share)
28 April 2023	1,933,358	19	21.27	391	20.30
31 October 2023	1,987,220	20	20.75	393	19.70
	3,920,578			784	

Date of allotment	Number of shares allotted	Aggregate nominal value of shares (£'000)	Issue price (pence per share)	Net consideration received (£'000)	Opening market price on allotment date (pence per share)
31 March 2023	31,071,626	311	22.40	6,786	20.70
14 April 2023	195,210	2	21.60	42	20.30
14 April 2023	114,678	1	21.80	24	20.30
14 April 2023	1,067,128	11	21.90	228	20.30
	32,448,642			7,080	

During the period from 1 January 2023 to 31 December 2023, the Company issued the following new Ordinary shares of nominal value 1 penny each under the Albion VCT Prospectus Top Up Offers 2022/23:

In addition to the allotments in the table above, there was also an allotment in December 2022 which forms the total of the 2022/23 Top Up Offer of £12.5 million.

15. Basic and diluted net asset value per share

	31 December 2023	31 December 2022
	(pence per share)	(pence per share)
Basic and diluted net asset value per Ordinary share	20.37	20.95

The basic and diluted net asset values per share at the year end are calculated in accordance with the Articles of Association and are based upon total shares in issue (adjusting for treasury shares) of 517,749,352 Ordinary shares as at 31 December 2023 (2022: 496,348,398).

16. Capital and financial instruments risk management

The Company's capital comprises Ordinary shares as described in note 14. The Company is permitted to buy back its own shares for cancellation or treasury purposes and this policy is described in more detail in the Chairman's statement on page 12.

The Company's financial instruments comprise equity and loan stock investments in quoted and unquoted companies, cash balances and liquid cash instruments and short term receivables and payables which arise from its operations. The main purpose of these financial instruments is to generate cash flow, revenue and capital appreciation for the Company's operations. The Company has no gearing or other financial liabilities apart from short term payables. The Company does not use any derivatives for the management of its Balance sheet.

The principal financial instrument risks arising from the Company's operations are:

- Market and investment risk (which comprises investment price and cash flow interest rate risk);
- credit risk; and
- liquidity risk.

The Board regularly reviews and agrees policies for managing each of these risks. There have been no changes in the nature of the risks that the Company has faced during the past year and there have been no changes in the objectives, policies or processes for managing risks during the past year. The key risks are summarised below.

Market risk

As a Venture Capital Trust, it is the Company's specific nature to evaluate the market risk of its portfolio in unquoted companies, details of which are shown on pages 27 to 29. Market risk is the exposure of the Company to the revaluation and devaluation of investments as a result of macroeconomic changes. The main driver of market risk is the dynamics of market quoted comparators, as well as the financial and operational performance of portfolio companies. The Board seeks to reduce this risk by having a spread of investments across a variety of sectors. More details on the sectors the Company invests in can be found in the pie chart on page 14.

The Manager and the Board formally review market risk, both at the time of initial investment and at quarterly Board meetings.

The Board monitors the prices at which sales of investments are made to ensure that profits to the Company are maximised, and that valuations of investments retained within the portfolio appear sufficiently prudent and realistic compared to prices being achieved in the market for sales of unquoted investments.

Under FRS 102 the Board is required to illustrate by way of a sensitivity analysis the extent to which the assets are exposed to market risk. In order to show the impact of sensitivity in market movements on the Company, a 10% increase or decrease in the valuation of the fixed asset investment portfolio (keeping all other variables constant) would increase or decrease the net asset value and return for the year by £8,411,000. Accordingly, a 20% increase or decrease in the valuation of the fixed asset investment portfolio (keeping all other variables constant) would increase or decrease the net asset value and return for the year by £8,411,000. Accordingly, a 20% increase or decrease in the valuation of the fixed asset investment portfolio (keeping all other variables constant) would increase or decrease the net asset value and return for the year by £16,821,000. Further sensitivity analysis on fixed asset investments is included in note 10.

Investment risk (including investment price risk)

Investment risk (including investment price risk) is the risk that the fair value of future investment cash flows will fluctuate due to factors specific to an investment instrument or to a market in similar instruments. The management of risk within the venture capital portfolio is addressed through careful investment selection, by diversification across different industry segments, by maintaining a wide spread of holdings in terms of financing stage and by limitation of the size of individual holdings. The Manager receives management accounts from portfolio companies and members of the investment management team often sit on the boards of unquoted portfolio companies; this enables the close identification, monitoring and management of investment risk. The Directors monitor the Manager's compliance with the investment policy, review and agree policies for managing this risk and monitor the overall level of risk on the investment portfolio on a regular basis.

Valuations are based on the most appropriate valuation methodology for an investment within its market, with regard to the financial health of the investment and the IPEV Guidelines. Details of the industries in which investments have been made are contained in the pie chart in the Strategic report on page 14.

The maximum investment risk on the balance sheet date is the value of the fixed asset investment portfolio which is £84,105,000 (2022: £76,706,000). Fixed asset investments form 80% of the net asset value on 31 December 2023 (2022: 74%).

More details regarding the classification of fixed asset investments are shown in note 10.

Interest rate risk

It is the Company's policy to accept a degree of interest rate risk on its financial assets through the effect of interest rate changes. On the basis of the Company's analysis, it is estimated that a rise of 1% in all interest rates would have increased the profit before tax for the year by approximately £232,000 (2022: £300,000). Furthermore, it is considered that a material fall of interest rates below current levels during the year would have been unlikely.

The weighted average effective interest rate applied to the Company's fixed rate assets during the year was approximately 9.7% (2022: 8.6%). The weighted average period to maturity for the fixed rate assets is approximately 6.2 years (2022: 6.5 years).

	31 December 2023				31 December 2022			
	Non				Non-			
		Floating	interest		Fixed	Floating	interest	
	Fixed rate	rate	bearing	Total	rate	rate	bearing	Total
	£'000	£'000	£'000	£'000	£'000	£'000	£'000	£'000
Unquoted equity	-	-	73,307	73,307	-	-	63,666	63,666
Quoted equity	-	-	141	141	-	-	437	437
Unquoted loan stock	9,055	485	1,117	10,657	10,232	519	1,852	12,603
Receivables*	-	-	1,857	1,857	-	-	1,747	1,747
Payables	-	-	(695)	(695)	-	-	(659)	(659)
Cash	9,313	10,883	-	20,196	-	26,179	-	26,179
	18,368	11,368	75,727	105,463	10,232	26,698	67,043	103,973

The Company's financial assets and liabilities, denominated in Sterling, consist of the following:

*The receivables do not reconcile to the Balance sheet as prepayments are not included in the above table.

Credit risk

Credit risk is the risk that the counterparty to a financial instrument will fail to discharge an obligation or commitment that it has entered into with the Company. The Company is exposed to credit risk through its receivables, investment in unquoted loan stock and through the holding of cash on deposit with banks.

The Manager evaluates credit risk on loan stock instruments prior to investment and as part of its ongoing monitoring of investments. For investments made prior to 6 April 2018, which account for 94% of loan stock value, typically loan stock instruments will have a fixed or floating charge, which may or may not be subordinated, over the assets of the portfolio company in order to mitigate the gross credit risk.

The Manager receives management accounts from portfolio companies and members of the investment management team often sit on the boards of unquoted portfolio companies; this enables the close identification, monitoring and management of investment specific credit risk.

Bank deposits are held with banks with high credit ratings assigned by international credit rating agencies. The Company has an informal policy of limiting counterparty banking exposure to a maximum of 20% of net asset value for any one counterparty.

The Manager and the Board formally review credit risk (including receivables) and other risks, both at the time of initial investment and at quarterly Board meetings.

The Company's total gross credit risk at 31 December 2023 was limited to £10,657,000 (2022: £12,603,000) of unquoted loan stock instruments, £20,196,000 (2022: £26,179,000) cash on deposit with banks and £1,884,000 (2022: £1,773,000) of other receivables.

As at the Balance sheet date, cash and liquid investments held by the Company are held with the National Westminster Bank plc, Scottish Widows Bank PLC (part of Lloyds Banking Group PLC), Barclays Bank PLC, and Bank of Montreal. Credit risk on cash transactions is mitigated by transacting with counterparties that are regulated entities subject to regulatory supervision, with high credit ratings assigned by international credit-rating agencies.

The credit profile of unquoted loan stock is described under liquidity risk below.

Liquidity risk

Liquid assets are held as cash on current account, deposit or short term money market accounts or similar instruments. Under the terms of its Articles, the Company has the ability to borrow an amount equal to its adjusted capital and reserves of the latest published audited Balance sheet, being £102,607,000 (2022: £101,256,000).

The Company has no committed borrowing facilities as at 31 December 2023 (2022: nil) and had cash balances of £20,196,000 (2022: £26,179,000). The main cash outflows are for new investments, dividends and share buybacks, which are within the control of the Company. The Manager formally reviews the cash requirements of the

Notes to the Financial Statements

Company on a monthly basis, and the Board on a quarterly basis, as part of its review of management accounts and forecasts.

All of the Company's financial liabilities are short term in nature and total £695,000 as at 31 December 2023 (2022: £659,000).

	31 December 2023			31 December 2022				
	Fully	Valued			Fully	Valued		
	performing	Past due	below cost	Total	performing	Past due	below cost	Total
Redemption date	£'000	£'000	£'000	£'000	£'000	£'000	£'000	£'000
Less than one year	3,535	371	125	4,031	3,521	345	-	3,866
1-2 years	52	-	-	52	153	-	-	153
2-3 years	43	-	-	43	66	27	-	93
3-5 years	1,517	-	-	1,517	2,783	-	-	2,783
5 + years	4,857	157	-	5,014	5,544	164	-	5,708
Total	10,004	528	125	10,657	12,067	536	-	12,603

The carrying value of loan stock investments analysed by expected maturity dates is as follows:

Loan stock can be past due as a result of interest or capital not being paid in accordance with contractual terms. The cost of loan stock valued below cost is $\pounds 284,000$ (2022: $\pounds 24,000$).

The Company does not hold any assets as the result of the enforcement of security during the period, and believes that the carrying values for both those valued below cost and past due assets are covered by the value of security held for these loan stock investments.

In view of the availability of adequate cash balances and the repayment profile of loan stock investments, the Board considers that the Company is subject to low liquidity risk.

Fair values of financial assets and financial liabilities

All the Company's financial assets and liabilities as at 31 December 2023 are stated at fair value as determined by the Directors, with the exception of receivables (including debtors due after more than one year), payables and cash which are carried at amortised cost, in accordance with FRS 102. There are no financial liabilities other than payables. The Company's financial liabilities are all non-interest bearing. It is the Directors' opinion that the book value of the financial liabilities is not materially different to the fair value and all are payable within one year.

17. Commitments, contingencies and guarantees

As at 31 December 2023, the Company had no financial commitments (2022: £nil).

There were no contingent liabilities or guarantees given by the Company as at 31 December 2023 (2022: fnil).

18. Post balance sheet events

Since the year end, the Company has had the following material post balance sheet events:

- Received £1.8 million of deferred consideration from the historic disposal of G. Network Communications that was included in trade and other receivables at 31 December 2023;
- On 12 March 2024, a NAV update was announced with a 0.52 pence per share uplift, representing a 2.6% increase on the 31 December 2023 NAV. This uplift is a result of terms being agreed for the sale of a company within the portfolio, however there is no certainty that this deal will complete. This was not known at 31 December 2023 and therefore this is a non adjusting post balance sheet event;

- Investments totalling £2.7 million in one new and five existing portfolio companies; and
- The following new Ordinary shares of nominal value 1 penny each were allotted under the Albion VCTs Prospectus Top Up Offers 2023/24 after 31 December 2023.

Date of allotment	Number of shares allotted	Aggregate nominal value of shares (£'000)	Issue price (pence per share)	Net consideration received (£'000)	Opening market price on allotment date (pence per share)
22 March 2024	6,584,258	66	21.32	1,376	19.90
22 March 2024	1,716,211	17	21.43	359	19.90
22 March 2024	39,204,862	392	21.54	8,191	19.90
16 April 2024	376,192	4	20.80	77	19.40
16 April 2024	23,911	-	20.91	5	19.40
16 April 2024	953,045	10	21.02	194	19.40
	48,858,479			10,202	

19. Related party transactions

Other than transactions with the Manager as disclosed in note 4, and the Directors' remuneration disclosed in the Directors' remuneration report on page 61 there are no related party transactions or balances requiring disclosure.

NOTICE OF ANNUAL GENERAL MEETING

SHAREHOLDERS SHOULD TAKE NOTE THAT THIS WILL BE A VIRTUAL AGM AND FURTHER DETAILS WILL BE MADE AVAILABLE AT WWW.ALBION.CAPITAL/VCT-HUB/AGMS-EVENTS.

NOTICE IS HEREBY GIVEN that the Annual General Meeting of Kings Arms Yard VCT PLC (the "Company") will be held virtually at noon on 4 June 2024 at the registered office of the Company at 1 Benjamin Street, London, EC1M 5QL for the purposes of considering and, if thought fit, passing the following resolutions, of which resolutions 1 to 8 will be proposed as ordinary resolutions and resolutions 9 to 11 will be proposed as special resolutions.

Ordinary Business

- 1. To receive and adopt the Company's accounts for the year ended 31 December 2023 together with the Strategic report and the reports of the Directors and Auditor.
- 2. To approve the Directors' remuneration report for the year ended 31 December 2023.
- 3. To re-elect Fiona Wollocombe as a Director of the Company.
- 4. To re-elect Swarupa Pathakji as a Director of the Company.
- 5. To elect Simon Thorpe as a Director of the Company.
- **6.** To appoint Johnston Carmichael LLP as Auditor of the Company to hold office from conclusion of the meeting to the conclusion of the next meeting at which the accounts are to be laid.
- 7. To authorise the Directors to agree the Auditor's remuneration.

Special Business

8. Authority to allot shares

The Directors be generally and unconditionally authorised in accordance with section 551 of the Companies Act 2006 (the "Act") to allot Ordinary shares of nominal value 1 penny per share in the Company up to a maximum aggregate nominal amount of £1,309,180 (representing approximately 20% of the issued share capital as at the date of this Notice) provided that this authority shall expire 15 months from the date that this resolution is passed, or, if earlier, the conclusion of the next Annual General Meeting of the Company, but so that the Company may, before the expiry, make an offer or agreement which would or might require shares to be allotted or rights to subscribe for or convert securities into shares to be granted after such expiry and the Directors may allot shares or grant rights to subscribe for or convert securities into shares pursuant to such an offer or agreement as if the authority had not expired.

9. Authority for the disapplication of pre-emption rights

That, subject to the authority and conditional on the passing of resolution number 8 the Directors be empowered, pursuant to sections 570 and 573 of the Act, to allot equity securities (within the meaning of section 560 of the Act) for cash pursuant to the authority conferred by resolution number 8 and/or sell ordinary shares held by the Company as treasury shares for cash as if section 561(1) of the Act did not apply to any such allotment or sale.

Under this power the Directors may impose any limits or restrictions and make any arrangements which they deem necessary or expedient to deal with any treasury shares, fractional entitlements, record dates, legal, regulatory or practical problems in, or laws of, any territory or other matter, arising under the laws of, or the requirements of any recognised regulatory body or any stock exchange in, any territory or any other matter.

This power shall expire 15 months from the date that this resolution is passed or, if earlier, the conclusion of the next Annual General Meeting of the Company, save that the Company may, before such expiry, make an offer or agreement which would or might require equity securities to be allotted after such expiry and the Directors may allot equity securities in pursuance of any such offer or agreement as if this power had not expired.

10. Authority to purchase own shares

That, subject to and in accordance with the Company's Articles of Association, the Company be generally and unconditionally authorised, pursuant to and in accordance with section 701 of the Act, to make market purchases (within the meaning of Section 693(4) of the Act) of Ordinary shares on such terms as the Directors think fit, provided always that:

- (a) the maximum aggregate number of Ordinary shares hereby authorised to be purchased is 98,123,029 shares or, if lower, such number of Ordinary shares as shall equal 14.99% of the issued Ordinary share capital of the Company as at the date of the passing of this resolution;
- (b) the minimum price, exclusive of any expenses, which may be paid for an Ordinary share is 1 penny;
- (c) the maximum price, exclusive of any expenses, which may be paid for an Ordinary share shall be an amount equal to the higher of (a) 105% of the average of the middle market quotations for the share, as derived from the London Stock Exchange Daily Official List, for the five business days immediately preceding the date on which the share is purchased; and (b) the amount stipulated by Article 5(1) of the Buy-back and Stabilisation Regulation 2003;
- (d) the authority hereby conferred shall, unless previously revoked, varied or renewed, expire 15 months from the date that this resolution is passed or, if earlier, at the conclusion of the next Annual General Meeting; and
- (e) the Company may enter into a contract or contracts to purchase Ordinary shares under this authority before the expiry of the authority which will or may be executed wholly or partly after the expiry of the authority, and may make a purchase of shares in pursuance of any such contract or contracts as if the authority conferred hereby had not expired.

11. Notice period for General Meetings

That, the notice required for General Meetings of the Company (other than an Annual General Meeting) shall be not less than 14 clear days.

By Order of the Board

Albion Capital Group LLP

Company Secretary Registered office 1 Benjamin Street London, EC1M 5QL 19 April 2024

Kings Arms Yard VCT PLC is registered in England and Wales with company number 03139019

Notes

- Members entitled to participate in, speak and vote at the Annual General Meeting ("AGM") may appoint a proxy or proxies (who need not be a member of the Company) to exercise these rights in their place at the AGM. A member may appoint more than one proxy, provided that each proxy is appointed to exercise the rights attached to different shares. Proxies may only be appointed by:
 - completing and returning the Form of Proxy enclosed with this Notice to Computershare Investor Services PLC, The Pavilions, Bridgwater Road, Bristol BS99 6ZY; or
 - going to www.eproxyappointment.com and following the instructions provided there; or
 - by having an appropriate CREST message transmitted, if you are a user of the CREST system (including CREST personal members).

Return of the Form of Proxy will not preclude a member from attending the meeting and voting. A member may not use any electronic address provided in the Notice of this meeting to communicate with the Company for any purposes other than those expressly stated.

To be effective the Form of Proxy must be completed in accordance with the instructions and received by the Registrars of the Company by noon on 31 May 2024.

In accordance with good governance practice, the Company is offering shareholders use of an online service, offered by the Company's registrar, Computershare Investor Services, at www.eproxyappointment.com. Shareholders can use this service to vote or appoint a proxy online. The same voting deadline of noon on 31 May 2024 applies as if you were using your Personalised Voting Form to vote, or appoint a proxy by post to vote for you. Shareholders who hold their shares electronically may submit their votes through CREST, by submitting the appropriate and authenticated CREST message so as to be received by the Company's registrar not later than two business days before the start of the meeting. Instructions on how to vote through CREST can be found by accessing the following website: www.euroclear.com. Shareholders should not show this information to anyone unless they wish to give proxy instructions on their behalf.

2. Any person to whom this Notice is sent who is a person nominated under section 146 of the Companies Act 2006 ("the Act") to enjoy information rights (a "Nominated Person") may, under an agreement between him or her and the member by whom he or she was nominated, have a right to be appointed (or to have someone else appointed) as a proxy for the AGM. If a Nominated Person has no such proxy appointment right or does not wish to exercise it, he or she may, under any such agreement, have a right to give instructions to the member as to the exercise of voting rights.

The statement of rights of members in relation to the appointment of proxies in note 1 above does not apply to Nominated Persons. The rights described in that note can only be exercised by members of the Company.

- 3. To be entitled to attend and vote at the AGM (and for the purpose of the determination by the Company of the votes they may cast), members must be registered in the register of members of the Company at noon on 31 May 2024 (or, in the event of any adjournment, on the date which is two business days before the time of the adjourned meeting). Changes to the register of members after the relevant deadline shall be disregarded in determining the rights of any person to attend and vote at the meeting.
- 4. CREST members who wish to appoint a proxy or proxies through the CREST electronic proxy appointment service may do so for this AGM and any adjournment(s) by using the procedures described in the CREST Manual. CREST personal members or other CREST sponsored members, and those CREST members who have appointed a voting service provider(s), should refer to their CREST sponsor or voting service provider(s), who will be able to take the appropriate action on their behalf.

In order for a proxy appointment or instruction made using the CREST service to be valid, the appropriate CREST message (a "CREST Proxy Instruction") must be properly authenticated in accordance with Euroclear UK and Ireland Limited's specifications, and must contain the information required for such instruction, as described in the CREST Manual (available via www.euroclear.com). The message, regardless of whether it constitutes the appointment of a proxy or is an amendment to the instruction given to a previously appointed proxy must, in order to be valid, be transmitted so as to be received by the issuer's agent by noon on 31 May 2024. For this purpose, the time of receipt will be taken to be the time (as determined by the time stamp applied to the message by the CREST Application Host) from which the issuer's agent is able to retrieve the message by enquiry to CREST in the manner prescribed by CREST. After this time any change of instructions to proxies appointed through CREST should be communicated to the appointee through other means.

CREST members and, where applicable, their CREST sponsors or voting service provider(s) should note that Euroclear UK and Ireland Limited does not make available special procedures in CREST for any particular message. Normal system timings and limitations will, therefore, apply in relation to the input of CREST Proxy Instructions. It is the responsibility of the CREST member concerned to take (or, if the CREST member is a CREST personal member or sponsored member or has appointed a voting service provider(s), to procure that his or her CREST sponsor or voting service provider(s)

take(s)) such action as shall be necessary to ensure that a message is transmitted by means of the CREST system by any particular time. In this connection, CREST members and, where applicable, their CREST sponsors or voting service provider(s) are referred, in particular, to those sections of the CREST Manual concerning practical limitations of the CREST system and timings.


The Company may treat as invalid a CREST Proxy Instruction in the circumstances set out in Regulation 35(5)(a) of the Uncertificated Securities Regulations 2001.

- 5. Any corporation which is a member can appoint one or more corporate representatives who may exercise on its behalf all of its powers as a member provided that they do not do so in relation to the same shares.
- **6.** A copy of this Notice, and other information regarding the meeting, as required by section 311A of the Act, is available from www.albion.capital/funds/KAY under the "Fund reports" section.
- 7. Any member attending the meeting has the right to ask questions. The Company must cause to be answered any such question relating to the business being dealt with at the meeting but no such answer need be given if (a) to do so would interfere unduly with the preparation for the meeting or involve the disclosure of confidential information, (b) the answer has already been given on a website in the form of an answer to a question, or (c) it is undesirable in the interests of the Company or the good order of the meeting that the question be answered.
- 8. Copies of contracts of service and letters of appointment between the Directors and the Company, together with the Registrar of Directors' interests in the Ordinary shares of the Company, will be available for inspection at the Company's registered office during normal business hours from the date of this Notice until the conclusion of the meeting, and at the place of the meeting for at least 15 minutes prior to the meeting until its conclusion. In addition, a copy of the Articles of Association, will be available for inspection at the Company's registered office from the date of this Notice until the conclusion of the meeting, and at the place of the meeting for at least 15 minutes prior to the meeting until its conclusion.
- 9. Under section 527 of the Act members meeting the threshold requirements set out in that section have the right to require the Company to publish on a website a statement setting out any matter relating to: (i) the audit of the Company's accounts (including the Auditor's report and the conduct of the audit) that are to be laid before the AGM; or (ii) any circumstances connected with an auditor of the Company ceasing to hold office since the previous meeting at which the Annual Report and Financial Statements were laid in accordance with section 437 of the Act. The Company may not require the members requesting any such website publication to pay its expenses in complying with sections 527 or 528 of the Act. Where the Company is required to place a statement on a website under section 527 of the Act, it must forward the statement to the Company's auditor not later than the time when it makes the statement available on the website. The business which may be dealt with at the AGM includes any statement that the Company has been required under section 527 of the Act to publish on a website.
- 10. Members satisfying the thresholds in Section 338 of the Companies Act 2006 may require the Company to give, to members of the Company entitled to received notice of the AGM, notice of a resolution which those members intend to move (and which may properly be moved) at the AGM. A resolution may properly be moved at the AGM unless (i) it would, if passed, be ineffective (whether by reason of any inconsistency with any enactment of the Company's constitution or otherwise); (ii) it is defamatory of any person; or (iii) it is frivolous or vexatious. The business which may be dealt with at the AGM includes a resolution circulated pursuant to this right. A request made pursuant to this right may be in hard copy or electronic form, must identify the resolution of which notice is to be given, must be authenticated by the person(s) making it and must be received by the Company not later than 6 weeks before the date of the AGM.
- 11. Members satisfying the thresholds in Section 388A of the Companies Act 2006 may request the Company to include in the business to be dealt with at the AGM any matter (other than a proposed resolution) which may properly be included in the business at the AGM. A matter may be properly included in the business at the AGM unless (i) it is defamatory of any person or (ii) it is frivolous or vexatious. A request made pursuant to this right may be in hard copy or electronic form, must identify the matter to be included in the business, must be accompanied by a statement setting out the grounds for the request, must be authenticated by the person(s) making it and must be received by the Company not later than 6 weeks before the date of the AGM.
- 12. As at 18 April 2024 (being the latest practicable date prior to the publication of this Notice), the Company's issued share capital comprises 654,589,923 Ordinary shares with a nominal value of 1 penny each. The Company also holds 87,982,092 Ordinary shares in treasury. Therefore, the total voting rights in the Company as at 18 April 2024 are 566,607,831.

Printed by:



Cover photo by Ricardo Gomez Angel on Unsplash. All inside images © istock / AodLeo, StudioM1, NiseriN, Just_Super, shulz and © Unsplash / CHUTTERSNAP, Teemu Paananen.



AlbionCapital